

Sample gas pumps P2.x ATEX

Even in explosive systems in the chemical industry, petrochemistry or biochemistry, gas analysis is key for safe operation. Many of the analysis processes used in these fields require extracting and special conditioning of the sample gas.

Sample gas pumps convey the sample gas from the sampling point to the conditioning system. The main item in these specially designed pumps is the PTFE single-piece bellow. Combined with the pump head, also single-piece, this solution provides high resistance against particularly aggressive sample gas. Turning the pump head allows gas with condensate to be conveyed without a problem.

There are several different models with separate drive, depending on the requirements. These versions allow the installation of a coupling flange to install the pump heads inside heated housings away from the motor whilst the motor remains outside the housing.

The series are available for various EX hazard and classification zones with flow rates up to 700 L/h.

Easy, sturdy set-up

Easy to replace valves

Single-piece bellows

For aggressive sample gas

Conveys sample gas with condensate

Long life

Pump head with optional adjustable bypass valve

Bypass valve for PTFE and VA pump body

Low noise emission

With mounting bracket

ATEX versions category 2



Bühler Technologies GmbH, Harkortstr. 29, D-40880 Ratingen



Pump Overview

		Direct-drive pumps Pumps with inter (see drawing 1) (see draw					
Flow rate	400 L/h	700 L/h	400 L/h	700 L/h			
(see flow curve)							
ATEX models	P 2.2 ATEX		P 2.4 ATEX				
Ex II 2/2 G c IIC T3/T4 X							
ATEX models		P 2.72 ATEX		P 2.74 ATEX			
Ex II 2/2 G c IIC T3 X							
Weight	7.	5 kg	8.5 kg				

Technical data P 2.2 / P 2.4 ATEX

Technical data

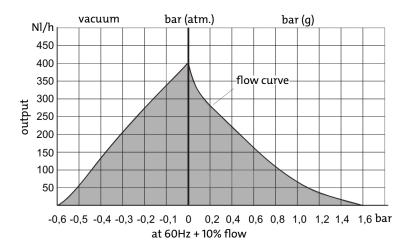
Nominal voltage:	see ordering information					
Marking:	Ex II 2/2 G c IIC T3/T4 X					
Protection class:	electric IP 54					
	mechanical IP 20					
Dead volume:	8.5 ml					
Weight:	7.5 kg (P 2.2 Atex)					
	8.5 kg (P 2.4 Atex)					
Materials in contact with media	PTFE, PVDF (standard pump with 100 °C valves)					
vary by configuration:	+ PEEK (standard pump with 140 °C valves)					
	+ Viton (standard pump with 100 °C valves and bypass valve)					
	+ PCTFE, Viton (standard pump with 140 °C valves and bypass valve)					
	+ 1.4571 (VA pump body)					
	+ 1.4401, Viton (VA pipe fittings)					
	+ Viton (VA pump body with bypass valve)					
	1 1 1 2 2 2 2 2 2 2 2 2 2 2 2 2 2 2 2 2					

Pumps 400 L/h

Ambient temperature	
Motor 115 V / 230 V:	-20 °C to 50 °C
Motor 380 - 420 V & 500 V:	-20 °C to 40 °C
Pump head:	see temperature classes
Valve medium temperature*:	PTFE/PVDF max. 100 °C
	PTFE/PEEK max. 140 °C

^{*}see temperature classes

Flow curve 400 L/h





Technical data P 2.72 / P 2.74 ATEX

Technical data

Nominal voltage:	see ordering information					
Marking:	Ex II 2/2 G c IIC T3 X					
Protection class:	electric IP 54					
	mechanical IP 20					
Dead volume:	8.5 ml					
Weight:	7.5 kg (P 2.72 Atex)					
	8.5 kg (P 2.74 Atex)					
Materials in contact with media:	PTFE, PEEK, 1.4571 (used in all models)					
	+ Viton (bypass valve)					
	+ 1.4401, Viton (VA pipe fitting)					

Pumps 700 L/h

Ambient temperature

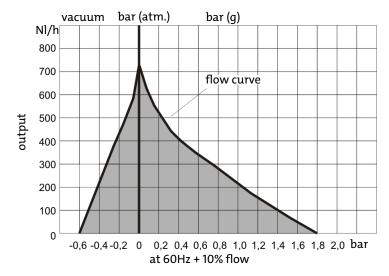
Motor 115 V / 230 V: -20 °C to 50 °C

Motor 380 - 420 V & 500 V: -20 °C to 40 °C

Pump head: see temperature classes

Valve medium temperature*: PTFE/PEEK max. 120 °C

Flow curve 700 L/h



^{*}see temperature classes



Temperature classes

P 2.2 ATEX	Medium temperature	Pump head temperature *		
no flammable gasses in the gas circuit	T3	140 °C	50 °C	
	T4	120 °C	50 °C	
Flammable gasses in the gas circuit above the LEL	T3	120 °C	50 °C	
	T4	50 °C	50 °C	

P 2.4 ATEX		Medium temperature	Pump head temperature
no flammable gasses in the gas circuit	T3	120 °C	100 °C
	T4	80 °C	80 °C
Flammable gasses in the gas circuit above the LEL	T3	100 °C	80 °C
	T4	50 °C	50 °C

P 2.72 ATEX		Medium temperature	Pump head temperature *
no flammable gasses in the gas circuit	T3	120 °C	50 °C
Flammable gasses in the gas circuit above the LEL	T3	50 °C **	50 °C **

P 2.74 ATEX		Medium temperature	Pump head temperature
no flammable gasses in the gas circuit	T3	120 °C	100 °C
Flammable gasses in the gas circuit above the LEL	T3	50 °C **	50 °C **

^{*} resulting from the pump's maximum ambient temperature.

Important motor notices

Motors used in EX areas require a protection device!

Protective motor switch	Motor voltage	Item no.
Installation outside the EX area	230 V; 380-400 V, 0-1 A	9132020021
	115 V, 1.6-2.5 A	9132020030
Installation in EX area Zone 1 or 2 (Atex only)	230 V; 380-400 V, 0-1 A	9132020036
	115 V, 1.6-2.5 A	9132020033

Information about the versions

Pump head position (only P2.2 and P2.72):

If the gas contains condensate, the pump head must be installed rotated by 180°. In this case, turn the pump head as described in the operating instructions. Please note the correct pump head position for your application when placing your order to avoid conversion.

Pump head material:

The standard material is PTFE.

The pump head may be fitted with a bypass valve (P2.2, P2.72 only) to reach all the values in the grey area of the flow curve. Depending on the inlet and outlet pipe style, a stainless steel pump body may be ordered.

Valve material (P2.2 models only):

PTFE/PVDF valves must be used for unheated applications with a media temperature up to 100 °C. For higher temperatures up to 140 °C, use the respective PTFE/PEEK valves. Please note, the max. temperatures are limited by the temperature classes (see temperature class table).

 $^{^{**}}$ At a primary pressure of 0 to max. 0.5 bar the pump head and medium temperature is max. 45 °C.



Ordering instructions P 2.2 / P 2.4 ATEX

42	xx	x	X	X	X	X	9	0	00	Product characteristic		
										Base model		
	61									P2.2 Atex 400 L/h		
	62									P2.4 Atex 400 L/h		
										Motor voltage		
		1								230 V 50 Hz 0.88 A		
		2								230 V 60 Hz 0.89 A		
		3								115 V 50 Hz 1.76 A		
		4								115 V 60 Hz 1.78 A		
		5								380-400 V 50 Hz 0,41 A		
		6								500 V 50 Hz 0.33 A		
										Pump head position		
			1							Normal position vertical		
			2							turned by 180° *		
		1								Pump head material		
										PTFE		
				2						Stainless steel 1.4571		
				3						PTFE with bypass valve *		
				4						Stainless steel 1.4571 with bypass val	ve *	
											Valve material	
					1					up to 100 °C; PTFE / PVDF *		
					2					up to 140 °C; PTFE / PEEK		
										Screw-in connections (depending or		
										PTFE Pump body	Stainless steel pump body	
						9				DN 4/6 (Standard)	6 mm (Standard)	
						1				DN 6/8	8 mm	
						2				3/8"-1/4"	3/8"	
						3				1/4"-1/8"		
						4				1/4"-1/6"	1/4"	
										Mounting accessories		
							9			incl. mounting bracket and bumper	*	

^{*} not on P2.4 Atex



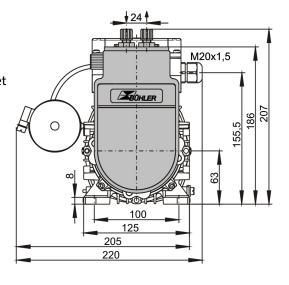
Ordering instructions P 2.72 / P 2.74 ATEX

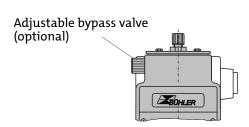
42	хх	x	x	x	x	x	9	0	00	Product characteristic
										Base model
	65									P2.72 Atex 700 L/h
	66									P2.74 Atex 700 L/h
										Motor voltage
		1								230 V 50 Hz 0.88 A
		2								230 V 60 Hz 0.89 A
		3								115 V 50 Hz 1.76 A
		4								115 V 60 Hz 1.78 A
		5								380-400 V 50 Hz 0,41 A
		6								500 V 50 Hz 0.33 A
									Pump head position	
			1							Normal position vertical
			2							turned by 180° *
									Pump head material	
				2						Stainless steel 1.4571
		4						Stainless steel 1.4571 with bypass valve *		
										Valve material
					2					up to 140 °C; PTFE / PEEK
										Screw-in connections
						9				6 mm (Standard)
						1				8 mm
						2				3/8"
						4				1/4"
										Mounting accessories
							9			incl. mounting bracket and bumper *

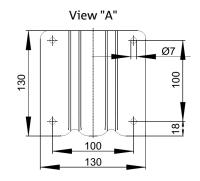
^{*} not on P2.74 Atex

Dimensions P 2.2 Atex, P 2.72 Atex - Drawing 1

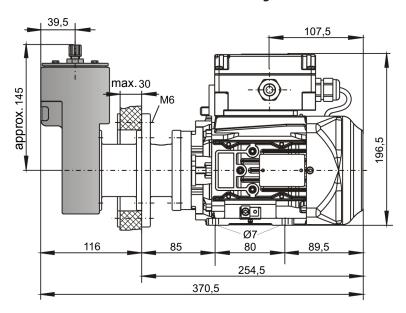
View with pump head rotated Mounting bracket 104 80 273,5 302

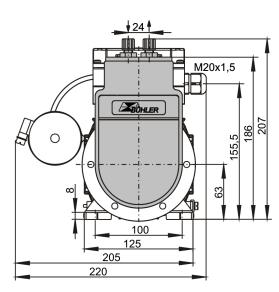






Dimensions P 2.4 Atex, P 2.74 Atex - Drawing 2





Installation notices:

- 1) This pump should be installed horizontally
- 2) If necessary, rotate the pump head during installation. When conveying gasses with condensate content it must be installed valves down.

