

Position Transducer with return spring potentiometric up to 200 mm, IP54

Series TEX



Special features

- Position transducer with return spring
- outstanding linearity up to ±0.05 %
- resolution better than 0.01 mm
- very long life up to 50 million movements (application dependent)
- compact dimensions
- protection class IP54
- threaded shaft allows customer-defined mechanical interfaces
- compatible to standard probe tips
- cable or connector versions available

This cost effective transducer is characterized by its various mounting options and compact dimensions. Flexible mounting clamps or central mounting allow easy mounting under various conditions.

Typical applications are linear position measurements for process control and display, and the test lab environment.

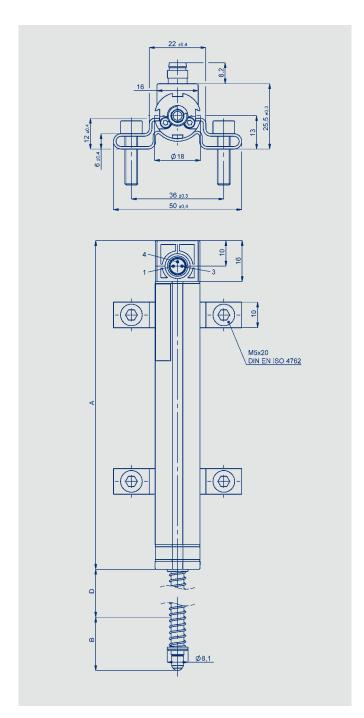
The return spring design allows a direct measurement without a fixed connection to the moving part.

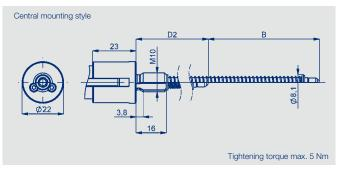
The electrical connection is provided by an M8 connector or a cable, which exits either radially or axially from the housing.

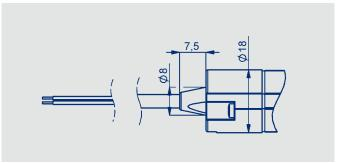
For transducers without return spring and pivot head mounting, please see separate data sheets.

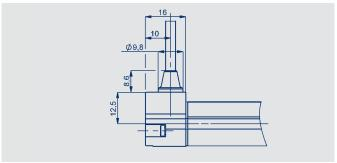
Description					
Housing	aluminium, anodized				
Mounting	see drawing				
Actuating rod	stainless steel (1.4305), rotatable.				
	Probe tip stainless steel with external thread M2.5				
	and pressed-in hardened metal ball				
Bearings	sleeve bearing				
Resistance element	conductive plastic				
Wiper assembly	precious metal multi-finger wiper				
Electrical connections	3-pin round connector M8x1				
	3-wire PUR-cable, 3x0.14 mm², shielded, 2 m or 5 m length				













Type designations	TEX 0010	TEX 0025	TEX 0050	TEX 0075	TEX 0100	TEX 0125	TEX 0150	TEX 0175	TEX 0200	
Electrical Data										
Defined electrical range	10	25	50	75	100	125	150	175	200	mm
Electrical range	12	27	52	77	102	130	155	180	205	mm
Nominal resistance	1	1	2	3	4	5	6	7	8	kΩ
Resistance tolerance	20									±%
Independent linearity	0.25	0.2	0.1	0.1	0.1	0.05	0.05	0.05	0.05	±%
Repeatability	0.01 (wit	0.01 (without side loads)							mm	
Recommended operating wiper current	≤1									μA
Maximum wiper current (in case of malfunction)	10									mA
Maximum permissible applied voltage	42									V
Effective temperature coefficient of the output-to-applied voltage ratio	typical 5									ppm/K
Insulation resistance (500 DC)	≥ 10									ΜΩ
Dielectric strength (500 VAC, 50 Hz)	≤ 100									μА
Mechanical Data										
Body length (dimension A)	63	78	103	128	153	194	219	244	269	±2 mm
Mechanical stroke (dimension B)	14	29	54	79	104	132	157	182	207	±2 mm
Dimension D	25	25	50	75	95	98	105	113	121	±2 mm
Dimension D2	41	41	50	75	95	98	105			±2 mm
Weight approx. cable version TEX42002-202 connector version TEX42002-101 additional weight central mounting	80 50 10	85 55	95 65	105 75	115 85	155 125	165 135	175 145	185 155	g g g
Operating force horizontal	5.6 (at RT 20° C)						±0.8 N			
Operating frequency max. in center position	49	43	35	28	24	21	20	20	20	±2 mm
Environmental Data										
Temperature range	-40+8	-40+85								°C
Óperating humidity range	0 95 (no codensation)								% R.H.	
Vibration		52000 Amax = 0.75 amax = 20 g								Hz mm g
Shock	50 6									g ms
Life	> 50 x 10	> 50 x 10 ⁶ typ.								movements
Operating speed	5	5							m/s max.	
Protection class	IP54 DIN	IP54 DIN EN 60529								

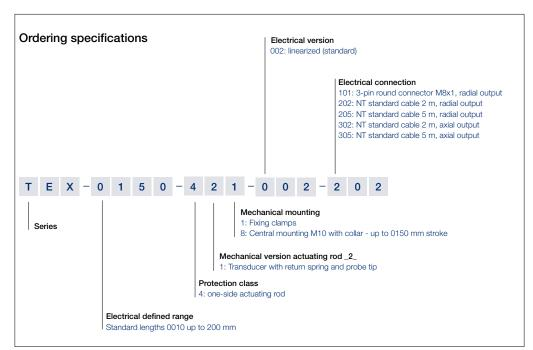


Siedle Group

Novotechnik U.S., Inc. 155 Northboro Road

Southborough, MA 01772 Phone 508 485 2244 Fax 508 485 2430 info@novotechnik.com www.novotechnik.com

© 02/2014 Subject to changes.

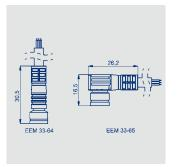


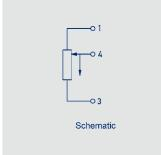
Mounting instructions

A ball coupling is recommended for backlash-free and side load-free operation to compensate parallel or angular errors between transducer axis and the direction of movement.

Important

All values specified in this data sheet for linearity, lifetime and temperature coefficient are only valid for a sensor used as a voltage divider with virtually no load applied to the wiper (≤ 1 μA).





Output connector Code 101	Cable Code 202, 205 302, 305	Connector with cable EEM 33-64 / -66 / -68 / -65 / -67 / -69				
PIN 1	BN brown	BN brown				
PIN 4	WH white	BK black				
PIN 3	GN gren	BU blue				

Optional accessories

Cable set - PUR cable with straight 3-pin mating connector - M8x1, $3x0.34 \text{ mm}^2$, IP67, unshielded

NOAT, OXO.04 MINT, IFOT, UI ISI IIEIUEU

2 m length, EEM-33-64. P/N 005617

5 m length, EEM-33-66, P/N 005619

10 m length, EEM-33-68, P/N 005643. Cable set - PUR cable with 90° angle 3-pin mating connector -

M8x1, 3x0.34 mm², IP67, unshielded

2 m length, EEM-33-65. P/N 005618

5 m length, EEM-33-67, P/N 005620

10 m length, EEM-33-69, P/N 005644.

Other cable on request.

MAP - process control measurement/display device MUP/MUK signal conditioners ± 24 V supply, 0-10 V or 4-20 / 0-20 mA current outputs.

Included in delivery

Clamp mounting: 2 clamps incl. 4 cylinder head screws M5x20.

