

Compact SCR Power Controller

Delivering real savings - significantly reducing your energy costs

EPack power controller is a compact fully featured power controller from Eurotherm, combining a high level of functionality and configurability with simplicity of setup and operation. The combination of advanced configurable firing modes allows close matching to load characteristics for maximum process efficiency. EPack is highly configurable and may be adapted for current and future needs using a software key to purchase additional functionality when needed.

Ratings and Physical Format

EPack power controllers are designed to carry currents from 1 to 125 amps, with operating voltage between 100 and 500 Volts. It has a compact DIN rail and bulkhead mounting format in four mechanics depending on the current rating (16A to 32A, 40A to 63A, 80A to 100A or 125A). The units are specified for normal operation up to 45°C. There are two options for auxiliary power supply, 24V ac/dc or 100-500V ac.

The Display

Clear visualisation of all operating and configuration information is available on the clear, high definition 1.5" TFT display. This includes alarm indication as well as process and operating data such as nominal current, load voltage and energy usage. Should a control system fault occur, clear messages allow the precise origin of the problem to be determined, reducing down-time.

Eurotherm

Mominani	175.0		
Nominani	175.0		
Linuxus	1	1	1
Nominani	175.0		
Linuxus	1	1	
Nominani	175.0		
Nominani	175.		

- Nominal load current from 1 amp to 125 amps
- Voltage up to 500V
- Compact DIN Rail and bulkhead Mounting Format
- Configurable via Eurotherm iTools (PC software) or front panel
- Plug and play Ethernet communications with Zero configuration networking (zeroconf)
- V2, I2 or True power control
- Controls comprehensive range of loads: resistive, infrared, transformer primary, molybdenum disilicide, silicon carbide
- · Energy usage measurement
- Advanced load diagnostics
- Integrated dual port Ethernet switch for "daisy chained" communications
- Modbus® TCP and Ethernet IP protocols

Applications

- Plastic
 - Extrusion, Injection moulding
- Food and Beverage
 - Drying, sterilization, baking
- Glass
 - Float manufacturing
- Infra-red heating

Eurotherm®

Connect Control Improve

by Schneider Electric

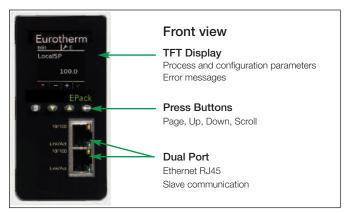
Communications

EPack power controller has Ethernet communications as standard, and includes an integrated dual port switch so that units may be "daisy chained". This allows integration with other plant equipment using standard Ethernet protocols such as Modbus/TCP or Ethernet IP, allowing connection to process and temperature controllers, Programmable Logic Controllers and SCADA/ Supervisory systems. Full diagnostic and operational data is available for use by higher level systems and to allow process improvements. Plug and play Ethernet connection is provided via "zero configuration" protocol.

Analogue communication for power setpoints is fully supported, using standard current and voltage inputs to the EPack unit.

Configuration

EPack is fully software configurable, with all options and advanced functions available when needed. Software modules may be purchased when required by use of a software key so that existing units may be adapted to changing needs over time. The instrument order code allows pre-configured units to be delivered ready for use, or alternatively a "Quick Start Code" using integrated HMI may be used to quickly configure for use. When a deeper level of configuration is required, Eurotherm iTools provides comprehensive access to all functions with context sensitive help.



Specification

General	
---------	--

Directive: EMC directive 2004/108/EC
Low Voltage Directive 2006/95/EC

Safety specification: EN 60947-4-3:2000 (2000-01-12) EMC emissions specification: EN 60947-4-3:2000 (2000-01-12)

+ EN 60947-4-3:2000/A1:2006 (2006-12-08) + EN 60947-4-3:2000/A2:2011 (2011-09-02)

Class A product

EMC immunity specification: Vibration tests:

Shock tests: Approvals: n: EN 60947-4-3:2000 (2000-01-12) EN60947-1 annex Q category E EN60947-1 annex Q category E CUL: UL609747-4-1A and UL60947-1 CE: EN60947-4-3 and EN 60947-1

1000m maximum at 45 degrees

CCC (China Compulsory Certificate) Exempt CU-TR and Pattern Approval Certificate for

Russian market

Protection

(According to EN60529): IP10 (16A to 63A units)
IP20 (80A to 125A units)

Condition of use

Directive: EMC directive 2004/108/EC
Atmosphere: Non-corrosive, non-explosive, non-conductive

Usage temperature: 0 to 45°C

Stocking temperature: -25°C to 70°C (maximum)

Altitude:

Degree of pollution: Degree 2

Mechanical Details

Unit	Height	Width	Depth	Weight
16 to 32A	129.2mm	51mm	136.2mm	0.8kg
40 to 63A	129.2mm	72mm	158.2mm	0.95kg
80 to 100A	197.6mm	80mm	202.1mm	1.8kg
125A	197.6mm	120mm	202.1mm	2.5kg

Mounting: DIN rail or bulkhead mounting

EPack	Fuse without microswitch		Fuse with microswitch	
Current rating	Fuse holder Size	Dimensions (H x W x D)	Fuse holder Size	Dimensions (H x W x D)
≤ 25A	10 x 38	81 x 17.5 x 68	14 x 51	110 x 26.5 x 94
32A	14 x 51	97 x 26.5 x 86	14 x 51	110 x 26.5 x 94
40A	14 x 51	97 x 26.5 x 86	14 x 51	110 x 26.5 x 94
50A	22 x 58	128 x 35 x 90	22 x 58	128 x 35 x 96,5
63A	27 x 60	240 x 38 x 107	27 x 60	240 x 53 x 107
80A	27 x 60	240 x 38 x 107	27 x 60	240 x 53 x 107
100A	27 x 60	240 x 38 x 107	27 x 60	240 x 53 x 107
125A	27 x 60	240 x 38 x 107	27 x 60	240 x 53 x 107

Power

Nominal current: 1 to 125 amps

Nominal voltage: 100V to 500V +10%/-15%

Frequency: 47Hz to 63Hz
Protection: High speed fuse
Type of loads: AC51: Pure resistive

AC-55b: Infra Red (With Derating)
AC-56a: Transformer Primary or MOSI
(e.g. Molybdenum disilicide)
Time temperature dependant loads

(e.g.Silicon Carbide)

Control

Auxillary power supply: 100V to 500V +10%/-15% or 24 ac/dc (±20%)

Control setpoint: Analogue or logic input or digital comms

Analogue input signal:

Voltage: Range: 0-5V, 1-5 V, 0-10V or 2-10V

Impedance: 140 K ohms typical (0-10V signal)

Current: Range: 0-20mA or 4-20mA

Input resistance: 100 ohms to allow for three units wired in

series to be driven from a single Controller's

analogue output

 $\begin{array}{lll} \mbox{Resolution:} & \mbox{11 bits} \\ \mbox{Linearity:} & \pm 0.1\% \mbox{ of Scale} \\ \mbox{Firing mode:} & \mbox{Phase angle} \\ \mbox{Intelligent Half cycle} \\ \end{array}$

Variable Modulation Burst firing (Default 16

cvcles)

Fix modulation period (default 2 seconds)

Logic mode

Control mode: V² control, I² control, True Power control,
Open loop with feed forward and Trim

modes, Threshold limit or by transfer $V^2 < ->|^2$

or $P < -> I^2$

Two digital inputs Both configurable (input 1 enable by default)

Voltage inputs Active level (high) 4.4V<Vin<30V
Non-active level (low) -30V<Vin<+2.3V
Input impedance: 27kW (typ.) for voltage input

mode

Contact closure inputs Source current: 10mA min; 15mA max

Open contact (non active) resistance: >500W Closed contact (active) resistance: <150W Absolute Maxima ±30V or ±25mA Changeover relay -2A rms - 264V rms -

One Alarm Relay: Changeover relay -: normally energised

This relay will be de-energised in case of serious alarms: short circuit thyristor, open circuit, fuse blown, missing main, chop off

Communications

Connection: Dual port Ethernet - RJ45 Integral switch

Protocol: Modbus TCP – Ethernet IP Baud rate: 10/100 full or half duplex

Display

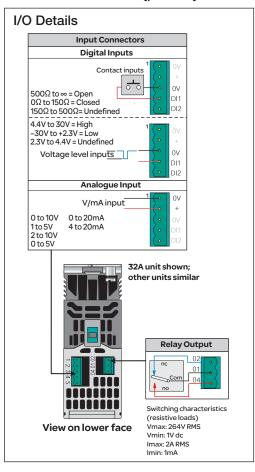
Technology: TFT Size: 1.5"

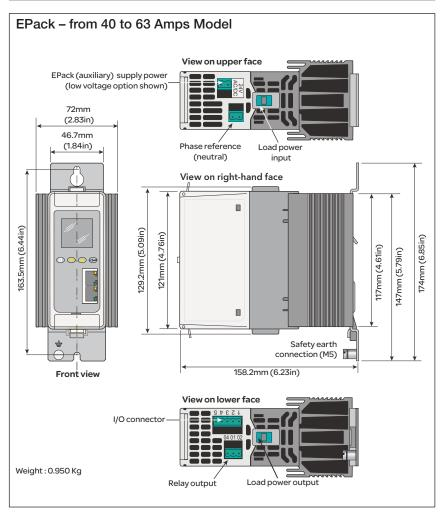
Messages: Messages for configuration, monitoring and fault

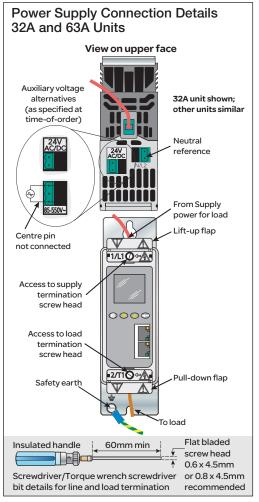
Mechanical details

EPack - from 16 to 32 Amps Model View on upper face EPack (auxiliary) supply power (low voltage option shown) 51mm (2.01in) 46.7mm Phase reference Load power (1.84in) (neutral) input View on right-hand face 129.2mm (5.09in) 163.5mm (6.44in) 121mm (4.76in) 117mm (4.61in) 147mm (5.79in) 0000 Safety earth connection (M5) 136.2mm (5.36in) Front view View on lower face I/O connector Weight: 0.800 Kg Load power output Relay output

Connectors Details (pinout)



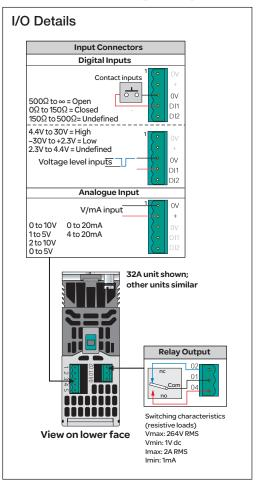


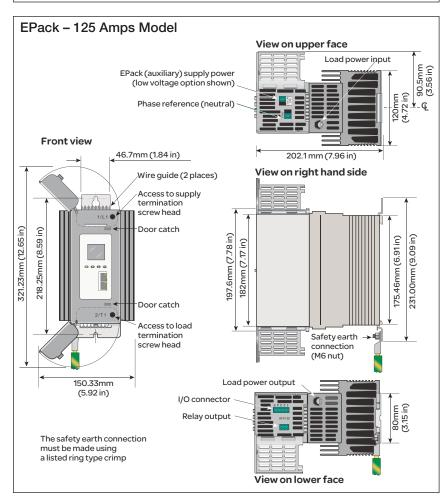


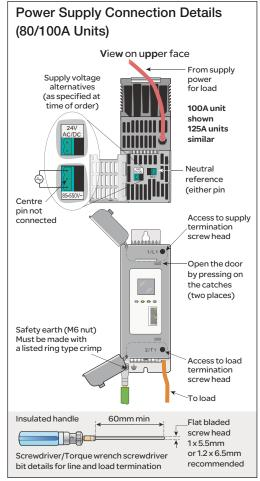
Mechanical details

EPack - from 80 to 100 Amps Model view on upper face 90.5mm (3.56in) Load power input EPack (auxiliary) supply power (low voltage option shown) Phase reference (neutral) Front view 202.1 mm (7.96 in) 46.7mm (1.84 in) View on right hand side Wire guide (2 places) Access to supply termination s**crew** head Door catch 321.23mm (12.65 in) 218.25mm (8.59 in) 231.00mm (9.09 in) 197.6mm (7.78 in) 182mm (7.17 in) Door catch Access to load Safety earth → screw head connection (M6 nut) 130.50mm Load power output (5.14 in) I/O connector Relay output The safety earth connection must be made using a listed ring type crimp View on lower face

Connectors Details (pinout)







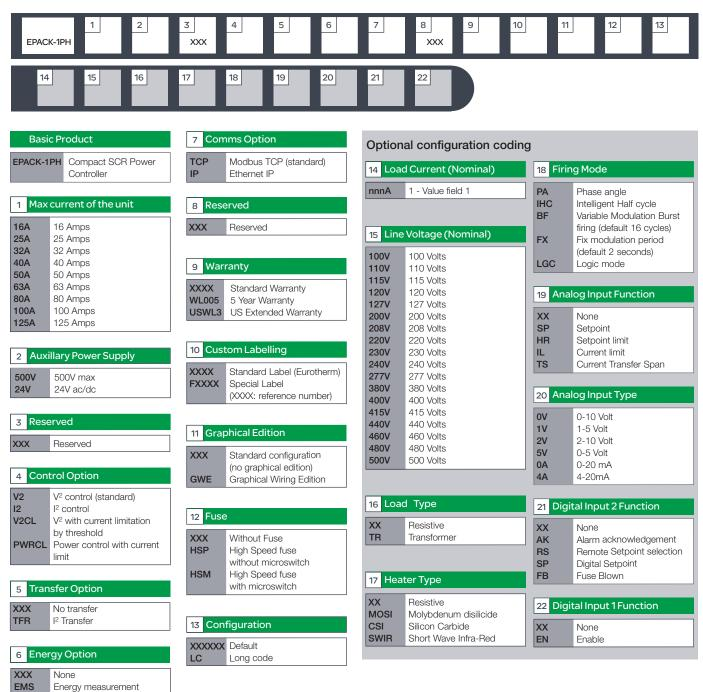
Order code

EPack power controller is ordered using a short code for hardware and chargeable software options and an optional extended code section configuration of commissioning options.

If the extended code is not used, software configuration is completed using a quick start procedure or using Eurotherm iTools software.

EPack may be upgraded with additional chargeable options at any time using a software key order code.





Software upgrade options order coding

Shown on page 6

Software upgrade options



1 Serial number instrument

nnnn Serial Number

2 Current ratings

(no change) Upgrade 16A to 25A 16A-25A 16A-32A Upgrade 16A to 32A 25A-32A Upgrade 25A to 32A 40A-50A Upgrade 40A to 50A 40A-63A Upgrade 40A to 63A 50A-63A Upgrade 50A to 63A 80A-100A Upgrade 80A to 100A

5 Energy option

4 Transfer

XXX

TFR

XXX (no change) EMS Energy measurement

(no change)

I² Transfer

6 Comms option

XX (no change) ΙP Ethernet IP

Graphical wiring

XXX	(no change)	
GWE	Graphical Wiring Editor	



3 Control Option

XXX (no change) Upgrade V2 to V2CL V2-V2CL V2-PWRCL Upgrade V2 to PWRCL V2CL-PWRCL Upgrade V²CL to PWRCI

Eurotherm Limited

Faraday Close, Durrington, Worthing, West Sussex, BN13 3PL Phone: +44 (01903) 268500 Fax: +44 (01903) 265982 www.eurotherm.com/worldwide



Scan for local contacts

Eurotherm by Schneider Electric, the Eurotherm logo, Chessell, EurothermSuite, Mini8, Eycon, Eyris, EPower, EPack, nanodac, piccolo, versadac, optivis, Foxboro and Wonderware are trademarks of Schneider Electric, its subsidiaries and affiliate All other brands may be trademarks of their respective owners.

All rights are strictly reserved. No part of this document may be reproduced, modified, or transmitted in any form by any means, nor may it be stored in a retrieval system other than for the purpose to act as an aid in operating the equipment to which the document relates, without the prior written permission of Eurotherm Limited.

Eurotherm Limited pursues a policy of continuous development and product improvement. The specifications in this document may therefore be changed without notice. The information in this document is given in good faith, but is intended for guidance only.

Eurotherm Limited will accept no responsibility for any losses arising from errors in





