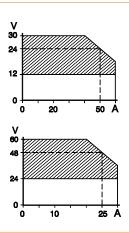
P.O. Box 27 4300 AA Zierikzee The Netherlands Tel. +31 111 413656 Fax. +31 111 416919 www.deltapowersupplies.com





1200 S - Series 1200 W SWITCHED MODE DC POWER SUPPLY

Models	Voltage	Current
1200 S 24	12 -15 V	60 A
	24 V	50 A
	30 V	40 A
1200 S 48	24 - 30 V	30 A
	48 V	25 A
	60 V	20 A



Features:

- Very high reliability, MTBF 500.000 hrs
- Natural convection cooling
- High efficiency 89%
- Under-voltage alarm contact
- Low output ripple, 7 mV rms
- Low inrush current
- Short circuit protected
- Analog programmable
- Build-in diode for redundant parallel operating
- No RFI problems, RFI filters in output and input

DELTA ELEKTRONIKA BV 1200 S

Specifications:

 Input voltage : AC 198-264 V 48-62 Hz 8.2 Arms

fuse 15 AT, crest factor 2.2

: AC 99-132 V 48-62 Hz 16.4 Arms

fuse 25 A T

: DC contact factory

Insulation

Input / output : 3750 V rms (1min) Input / case : 2500 V rms (1min)

Output / case : 500 V DC

: Limited by 39 Ohm (shorted after startup) Inrush current Line disortion : Kept low by large low frequency choke input Power factor : 0.72 at 230 V AC input and full load.

: EN 60950 / EN 61010 Safety

SELV / PELV (for 1200 S 24 only)

• EMC : EN 61204-3 Power Supply Standard

: EN 61000-6-3 Emission (EN 55022B)

: EN 61000-6-2 Immunity

: Input with stands non periodic impulse VDE0160 impulse test

2.3 Ûn 0.3 ms of VDE0160 class 1

 Output voltage : Screwdriver adjustable with 10

turn potmeter at the rear side. Also programmable by 2-5 V

 Efficiency : 89% at 230 V AC input.

• Temp. coeff. : 5.10⁻⁵ per °C

 Stability : 3.10⁻⁴ during 8 hrs under

constant conditions, after 1 hr

warm up.

Regulation

Load 0 - 100% : Better than 10 mV Line 198 -264 V : Better than 5 mV • Ripple + noise (BW = 20 MHz) : Max. 7 mV rms, 20 mV pp

: Less than 0.05 Ohm up • Output imp.

to100kHz

: 0.3 milliseconds to recover within Recovery time

> 100 mV after 50 to 100% load step. Max deviation 300 mV.

• Hold-up time

: 15 ms at 115 or 230 V AC input and full load. 30 ms at half load.

 Series operation : Up to 500 V total Voltage.

• Parallel operation : For safe parallel operation put currentoperation

limit switch at 'LO' (max.1100 W)

• Redundant parallel : Use R+ connection via build-in Schottky diode to separate the outputs. put current limit at 'LO'

Do not use remote sensing.

• Under voltage alarm contact: changes over when output voltage drops

to 10% below the set value. Contact rating

100 mA / 30 V.

• Remote control : Is possible with a 10 K Ω potmeter.

• Remote programming : Output voltage is programmable with 2-5 V,

> corresponding with 12-30 V (24-60 V). Programming speed is 100 ms from 12-30 V (24-60 V) at max. current. Programming input

is not isolated (connected to - output)

 Remote sensing : max. 3 V per load lead. however the sum of

> voltage across load + leads cannot exceed 30 V (60 V) With parallel operation remote

sensing is not recommended.

• Remote on/off : By 5 V, optocoupler isolated.

Ambient temperature

: - 40 to + 85 °C Storage

Operating : - 20 to + 50 °C mounted vertically

: - 20 to + 40 °C mounted horizontally

• Overload Protection : Continuous overload and short circuit

does not harm the unit. At short circuit the power supply produces an audible

 Voltage limit : For safety an extra regulation circuit limits the output voltage to about 31 V (62 V) in

in case of malfunction of the normal regulation. This limit is internally adjustable

20-31 V (40-62 V) (R111).

 Led lamps : Green leds on the front and rear panel

indicate output voltage.

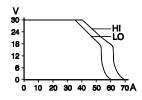
: The natural convection cooling functions • Wall mounting

best when the unit is mounted vertically

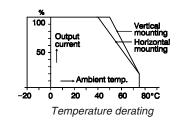
as drawn (input at upper side) The covers are used as heat sinks, so

some space between cover and wall is

necessary.



Current limit 1200 S 24



Current limit

: Can be put on HI or LO with a switch on the front panel. From 30 V to 18 V (60 to 36 V) the current limit follows more or less a constant power curve. below 18 V (36 V) it resembles a constant current curve.

1200 S DELTA ELEKTRONIKA BV

• Dim and weight : Height : 88 mm

: Width : 433 mm : Depth : 385 mm : Weight : 11 kg

• 19 " rack adapter : Although vertical mounting is preferred for optimal cooling, the unit can also be mounted horizontally in a 19" rack (2 U) The current limit switch has to be put on 'LO' (max. 1100W).

When forced air cooling is used, the full 1200 W can be be taken continuously (limit on 'HI').

• Ambient temperature

Storage : - 40 to + 85 °C

Operating : - 20 to + 50 °C mounted vertically

: - 20 to + 40 °C mounted horizontally

