

# A5F+ CiTiceL®

#### **Performance Characteristics**

Nominal Range | 0-10,000 ppm **Maximum Overload** 20,000 ppm

**Internal Filter Life** >275,000 ppm hours

(900 ppm NO @ 200 ml/min)

**Auxiliary Electrode** To compensate for maximum

2,000 ppm H<sub>2</sub> cross-

interference.

**Expected Operating Life** Three years in air

> **Output Signal** 60 ± 20 nA/ppm

Resolution 1 ppm

**Temperature Range** -20°C to +50°C

**Pressure Range** Atmospheric ± 10% **Pressure Coefficient** 0.010% signal/mbar

T<sub>on</sub> Response Time < 30 seconds

**Relative Humidity Range** 15 to 90% non-condensing

**Typical Net Baseline** -2 to +17 ppm equivalent Range (pure air)

**Maximum Net Zero Shift** 5 ppm CO equivalent

 $10\Omega$ 

(+20°C to +40°C)

**Long Term Output Drift** <2% signal loss/month

Recommended Load

Resistor

Bias Voltage 0mV or +250mV

Repeatability <1% of signal

**Output Linearity** Linear

All performance data is based on conditions at 20°C, N.B. 50%RH, and 1013mBar

### **Physical Characteristics**

Colour Coding | Red

Weight 13q

**Position Sensitivity** None

**Storage Life** Six months in CTL container

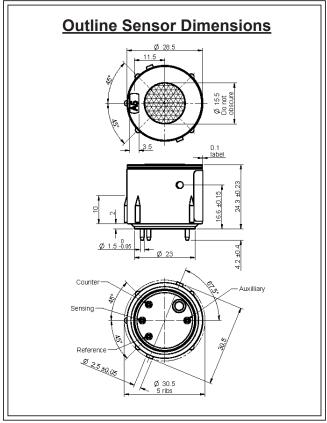
**Recommended Storage Temperature** 

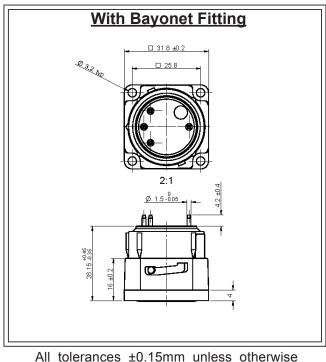
**Warranty Period** 

12 months from date of

despatch

0-20°C



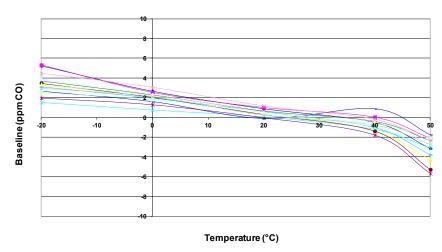


Doc. Ref.: a5f+ ECN I 3262 Issue 1 Page 1 of 2 15th May 2014

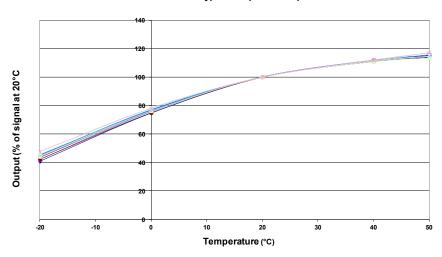
## Carbon Monoxide CiTiceL® Specification







#### A5F CiTiceL - Typical Output vs Temperature



### **Cross-sensitivity Data**

CiTiceLs may exhibit a response to certain gases in a sample other than the target gas. The table below shows the typical response of A5F+ sensors to a number of common cross-interfering gases. The figures are expressed as a percentage of the primary sensitivity (i.e. nitric oxide = 100%).

Gas	Response	Gas	Response
Hydrogen sulphide:	0	Hydrogen:	<1 (see note)
Sulphur dioxide:	0	Hydrogen chloride:	5
Nitric oxide:	0	Nitrogen dioxide:	0

Every effort has been made to ensure the accuracy of this document at the time of printing. In accordance with the company's policy of continued product improvement City Technology Limited reserves the right to make product changes without notice. No liability is accepted for any consequential losses, injury or damage resulting from the use of this document or from any omissions or errors herein. The data is given for guidance only. It does not constitute a specification or an offer for sale. The products are always subject to a programme of improvement and testing which may result in some changes in the characteristics quoted. As the products may be used by the client in circumstances beyond the knowledge and control of City Technology Limited, we cannot give any warranty as to the relevance of these particulars to an application. It is the clients' responsibility to carry out the necessary tests to determine the usefulness of the products and to ensure their safety of operation in a particular application.

Performance characteristics on this data sheet outline the performance of newly supplied sensors. Output signal can drift below the lower limit over time.

Doc. Ref.: a5f+ ECN I 3262 Issue 1 Page 2 of 2 15th May 2014