

EROELECTRONIC



Temperature and Process Controllers Specification Sheet

- Precision PID control
- Easy to use and apply
- High reliability and quality
- Three year warranty
- Ramp-soak timer and soft start
- Overshoot elimination
- Energy usage estimation
- Heater failure detection
- Modbus RTU digital communications
- Digital setpoint retransmission
- Analogue retransmission
- Simplified and customisable operator HMI
- High visibility three colour LED display
- Wipedown front fascia
- Recovery point "undo" function
- Configuration adaptor
- iTools Wizard

ERO Electronic piccolo[™] controllers offer precision PID control of temperature and other processes with many advanced features not normally found in this class of controllers.

Designed to offer outstanding performance in an affordable package providing a complete solution for a wide variety of applications, this range guarantees extremely easy access to parameterization and operation in a high quality unit.

Despite their advanced features, the controllers are easy to use and apply and may be customised for ease of operation. Full autotune is provided.

Ramp-soak timer and soft start

A ramp soak timer is provided for time based profiling of temperature sequences. These can be used to gradually vary the temperature in a control zone before maintaining it at a defined level, and is typically used to avoid the dangers of damage due to thermal shock.

Overshoot elimination

The unique cutback system ensures precise control to setpoint and when correctly tuned inhibits temperature overshoot.

Ideal for:

- Precision PID controller
- Plastics Extrusion
- Food and Beverage
- Furnaces and Ovens
- Incubators
- Laboratory equipment

imagine process excellence made easy

Energy usage estimation

The piccolo controller allows estimation of energy usage to provide basic data for evaluating energy saving control strategies for continuous improvement and Kaizen techniques.

Heater failure detection

Using the optional current transformer adaptor, the piccolo will monitor current levels in electrical heaters and generate status and alarm information allowing heater element failure and short circuit to be detected, thereby allowing corrective action and avoiding further stress on remaining heater elements.

Modbus digital communication

The piccolo optionally supports 2-wire EIA485 communications using the Modbus RTU protocol.

Digital setpoint retransmission

The piccolo controller is optionally able to send a setpoint to slave devices using Master Modbus communications to allow multizone control. Requires EIA485 option.

Analogue retransmission

Transmit setpoints or other process variables to downstream equipment or data recorders using a 4-20mA analogue retransmission function.

Simplified and customisable operator HMI

The piccolo controller has been designed around a simplified menu structure with settings clearly identified against sections in the user and engineering manuals to avoid guesswork during commissioning. The operator menus may be fully customised for the needs of operators and supervisors, with password protection so that unauthorised personnel are unable to adjust critical settings.

Wipedown front fascia

IP66 panel sealing allows these units to be used in washdown or dusty applications. Panels are easily customisable and are therefore ideal for OEM applications.

High visibility three colour LED display

Process and alarm indication is clearly indicated on a bright emissive three colour LED display.

Recovery point undo function

A new feature is provided in the piccolo controller, named RECOVERY POINT. Through this feature the user can create a snapshot of the current instrument settings (operative and configuration parameters). These values can be subsequently restored to reverse changes made during use.

Values in the Recovery Point table are modified by an authorized operator saving a working configuration through front panel or through PC based configuration tools.

Configuration adaptor

iTools configuration to piccolo controllers can be achieved by using a configuration adaptor. It provides iTools with the ability to communicate with and configure devices without the need for any power being connected.

iTools wizard

Used to simplify the set up of piccolo controllers. The wizard guides the user through the configuration process with interactive help and graphical demonstrations of features.

Specification

General		
Environmental p	erformance _	
Temperature limits Operation:		0 to 55°C (32 to 131°F)
	Storage:	-20 to 70°C (14 to 158°F)
Humidity limits	Operation:	0 to 90% RH non condensing
	Storage:	5 to 90% RH non condensing
Panel sealing:	-	IP66
Shock:		BS EN61010
Vibration:		2g peak, 10 to 150Hz
Altitude:		<2000 metres
Atmospheres:		Not suitable for use in explosive or corrosive atmosphere

Electromagnetic compatibility (EMC)

Emissions	and	immunity:	BS	EN61326

Electrical safety	
(BS EN61010):	Installation cat. II; Pollution degree 2

INSTALLATION CATEGORY II

The rate impulse voltage for equipment on nominal 230V mains is 2500V.

POLLUTION DEGREE 2

Normally, only non-conductive pollution occurs. Occasionally, however, a temporary conductivity caused by condensation shall be expected.

Physical

Panel mounting	P116:	1/16 DIN
-	P108:	1/8 DIN
	P104:	1/4 DIN
Weight	P116:	250g
-	P108:	350g
	P104:	420g
Panel cut-out dimension	ons	-
	P116:	45W x 45Hmm
	P108:	45W x 92Hmm
	P104:	92W x 92Hmm
Panel depth	All:	90mm
On avatar interface		

Operator interface

Type:	LED
Main PV display:	4 digits, green
Secondary display:	4 digits, amber
Third display:	4 digits, amber
Status beacons:	Units, outputs, alarms, active setpoint

Power requir	ements		
		100 to 230 +/-15%, 48 to 62 Hz, max 6W 24V ac, -15%, +10%. 24V dc, -15% +20% ±5% ripple voltage max 6W	
Approvals _	P108 and P104:	100 to 230 +/-15%, 48 to 62 Hz, max 8W 24V ac, -15%, +10%. 24V dc -15% +20% ±5% ripple voltage max 8W	
		CE, cUL listed (file ES7766) Suitable for use in Nadcap and AMS2750D applications under Systems Accuracy Test calibration conditions Other standards pending	

Transmitter PSU (not P116) 24V dc, >28mA, <33mA Rating Isolation: 264V ac double insulated

Communications

Serial communications option . Protocol:

Isolation: Transmission standard: Modbus RTU slave Modbus RTU Master broadcast (1 parameter) 264V ac, double insulated EIA485 (2 wire)

Process Variable Input

Calibration accuracy: Sample rate: Isolation:

communication Resolution (µV): <0.5µV with 1.6sec filter Resolution (effective bits): >17 bits < 0.1% of reading Linearisation accuracy: <50ppm (typical) <100ppm (worst case) Drift with temperature: 48-62Hz, <-120dB Common mode rejection: 48-62Hz, <-93dB Series mode rejection: Input impedance: 100MΩ Cold junction compensation: >30:1 rejection of ambient change <±1°C at 25°C ambient Cold junction accuracy: Linear (process) input range: -10 to 80mV, 0 to 10V with 100K/806 external divider module Thermocouple types: K, J, N, R, S, B, L, T, C, custom download (Note 2) Resistance thermometer types: 3-wire Pt100 DIN 43760 Bulb current: 0.2mA No error for 22 ohms in all leads Lead compensation: Input filter: Off to 59.9s

4Hz(250ms)

User adjustable over full range 2-point gain & offset

Form C (changeover)

OP 4 Relay

Zero offset:

User calibration:

Type: Rating:

Functions:

Min 100mA @ 12V dc, max 2A @ 264V ac resistive Control outputs, alarms, events

<±0.25% of reading ±1LSD (Note 1)

Current Transformer Input Input range:

Calibration accuracy: Isolation: Input impedance: Measurement scaling: Functions:

0-50mA rms, 48/62Hz. 10Ω burden resistor fitted inside module <1% of reading (Typical), <4% of reading (Worst case) By using external CT <20Ω 10, 25, 50 or 100 Amps Partial load failure, SSR fault

Digital Input (DigIn 1/2, 2 not on P116) Open >600Ω Contact closure: Closed <300Ω Input current: <13mA None from PV or system Isolation:

Functions:

264V ac double insulated from PSU and communications Includes alarm acknowledge, SP2 select, manual, keylock, timer functions, standby select

Logic Output Module

Output		
Rating:		12V dc @ <44mA,
	OFF	<300mV @ 100µA
Isolation:		None from PV or system.
		264V ac double insulated from PSU and
		communications
Functions:		Control outputs, alarms, events

Relay Output Channels

Type:	Form A (normally open)
Rating:	Min 100mA @ 12V dc, max 2A@264V ac
Functions:	resistive Control outputs, alarms, events

Triac Output

Rating: Isolation: Functions: 0.75A (rms) 30 to 264V (rms) resistive load 264V ac double insulated Control outputs, alarms, events

Rating: 0-20mA into <500Ω ± (<1% of Reading + <100µA) Accuracy 264V ac double insulation from the PSU and Resolution: 13.5 bits Isolation: 264V ac double insulated from PSU and communications Control outputs, retransmission Functions: OP3 (P108, P104 only) 0-20mA into <500Ω Rating: ±(<0.25% of Reading + <50µA) Accuracy: Resolution: 13.5 bits 264V ac double insulated Isolation: Functions: Control outputs, retransmission Software Features Control Number of loops: 250ms Loop update: Control types: PID, ON/OFF Cooling types: Linear, fan, oil, water Modes: Auto, manual, standby Overshoot inhibition: High, low Alarms Number: Absolute high & low, deviation high, low Type: or band

Analogue Output (Note 3)

OP2 (P116 only)

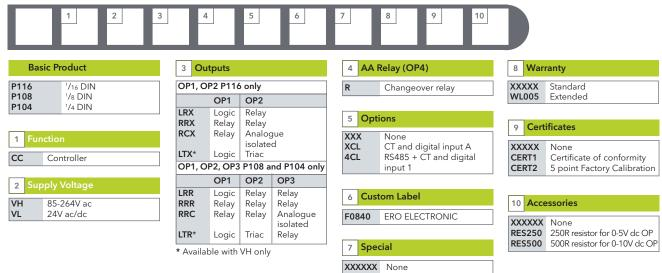
Latching: Auto or manual latching, non-latching Relay and digital output Output assignment: Other status outputs Functions: Including sensor break, timer status, loop break, heater diagnostics Timer Modes Dwell when setpoint reached Delayed control action, Soft start limits power below PV threshold Current monitor Alarm types: Over current, SSR short circuit, SSR open circuit Indication type: Flashing beacon **Special Features** Energy monitoring, Recovery point Features

Notes

1. Calibration accuracy quoted over full ambient operating range and for all input linearisation types

- 2. Contact ERO electronic for details of availability of custom downloads for alternative sensors.
- 3. Voltage output can be achieved by external adaptor.


Order codes



Accessories			
HA031260	Engeering/CD manual		
SUB35/ACCESS/249R.1	2.49R Precision resistor		
RES250	250R resistor for 0-5V dc OP		
RES500	500R resistor for 0-10V dc OP		
CTR100000/000	10A Current transformer		
CTR200000/000	25A Current transformer		
CTR400000/000	50A Current transformer		
CTR500000/000	100A Current transformer		
iTools/None/3000CK	Configuration clip		
SUB21/IV10	0-10V input adaptor		



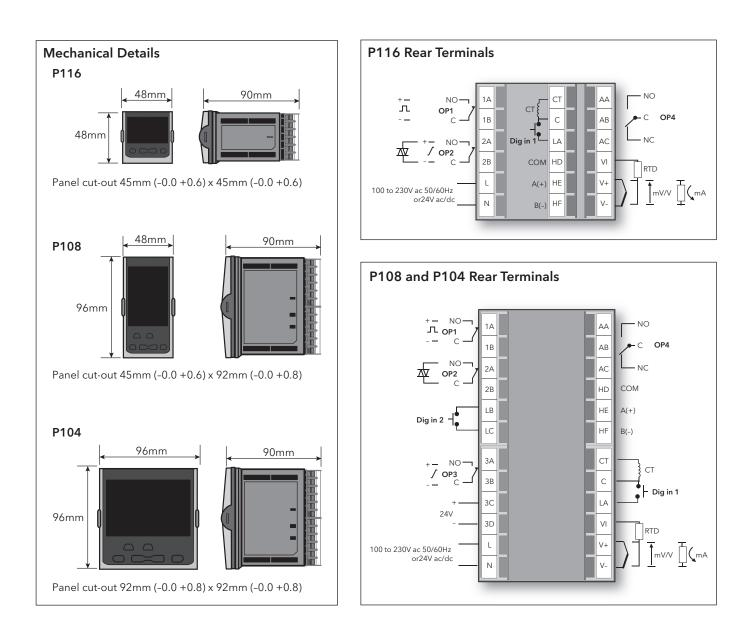
Quick Start code



R

Timer run status

R



www.eroelectronic.com

ASEAN (Indonesia, Malaysia, Philippines, Singapore, Thailand, Vietnam) T (+65) 6829 8888 E info.eurotherm.asean@invensys.com

AUSTRALIA Melbourne T (+61 0) 8562 9800 T (+61 0) 8562 9800 E info.eurotherm.au@invensys.com

AUSTRIA Vienna T (+43 1) 7987601 E info.eurotherm.at@invensys.com

BELGIUM & LUXEMBOURG Moha T (+32) 85 274080 E info.eurotherm.be@invensys.com

BRAZIL Campinas-SP T (+5519) 3112 5333 E info.eurotherm.br@invensys.com

CHINA T (+86 21) 61451188 E info.eurotherm.cn@invensys.com Beijing Office T (+86 10) 5909 5700 E info.eurotherm.cn@invensys.com

FRANCE Lyon T (+33 478) 664500 E info.eurotherm.fr@invensys.com GERMANY Limburg T (+49 6431) 2980 E info.eurotherm.de@invensys.com

INDIA Mumbai T (+91 22) 67579800 E info.eurotherm.in@invensys.com

IRELAND Dublin T (+353 1) 4691800 E info.eurotherm.ie@invensys.com

TALY Como T (+39 031) 975111 E info.eurotherm.it@invensys.com

JAPAN Tokyo T (+81 3) 6450 1092 E info.eurotherm.jp@invensys.com KOREA Seoul T (+82 2) 2090 0900 E info.eurotherm.kr@invensys.com

NETHERLANDS Alphen a/d Rijn

T (+31 172) 411752 E info.eurotherm.nl@invensys.com MIDDLE EAST AND NORTH AFRICA UAE

Dubai T (+971 4) 8074700 E marketing.mena@invensys.com

Warsaw T (+48 22) 8556010 E biuro@invensys-systems.pl

SPAIN Madrid T (+34 91) 6616001 E info.eurotherm.es@invensys.com

SWEDEN Malmo T (+46 40) 384500 E info.eurotherm.se@invensys.com SWITZERLAND Wollerau T (+41 44) 7871040

T (+41 44) 7871040 E info.eurotherm.ch@invensys.com

TAIWAN Kaohsiung T (+ 886 7) 811-2269 E apmarketing.iom@invensys.com Taipei City Office T (+ 886 2) 8797 1001 E apmarketing.iom@invensys.com

UNITED KINGDOM Worthing T (+44 1903) 268500 E info.eurotherm.uk@invensys.com

Contact details correct at time of print.

© Copyright Eurotherm Limited 2013

Invensys, Eurotherm, the Eurotherm logo, Chessell, ERO Electronic, EurothermSuite, Mini8, Eycon, Eyris, EPower nanodac, piccolo, Foxboro and Wonderware are trademarks of Invensys plc, its subsidiaries and affiliates. All other brands may be trademarks of their respective owners

All rights are strictly reserved. No part of this document may be reproduced, modified, or transmitted in any form by any means, nor may it be stored in a retrieval system other than for the purpose to act as an aid in operating the equipment to which the document relates, without the prior written permission of Eurotherm limited.

Eurotherm Limited pursues a policy of continuous development and product improvement. The specifications in this document may therefore be changed without notice. The information in this document is given in good faith, but is intended for guidance only. Eurotherm Limited will accept no responsibility for any losses arising from errors in this document

Part No. HA031232ERO Issue 2 May 13

piccolo controller series Specification Sheet

Sales Enquiries

sales.it@eurotherm.com

U.S.A. Ashburn VA T (+1 703) 724 7300 E info.eurotherm.us@invensys.com

POLAND Katowice T (+48 32) 7839500 E info.eurotherm.pl@invensys.com

Via XXIV Maggio, 2 22070 Guanzate (CO) Italy **General Enquiries**

ERO Electronic

T + 39 031 975 111