

LUFKIN

GEAR REDUCER AND LUBRICATION DATA





Lufkin designed and manufactured herringbone gears (double helical) have proven to be the standard of excellence for pumping unit gear reducers. Herringbone gears are less sensitive to misalignment and resist torque reversals better than other types of gears. Heavy-duty sleeve bushings on the crankshaft and straight roller bearings on the high speed and intermediate shafts need no adjustment at assembly or when field service is required. The nodular iron gears with high strength alloy pinion used by most manufacturers of pumping units were pioneered by Lufkin in 1951. The rugged two-piece housing is manufactured specifically for oilfield pumping applications.

Churchill's precision-cut helical gears are encased in a strong, heavy-walled, cast-iron gear reducer housing. For smaller, beam balanced pumping units, these gear reducers are the most economical and reliable available. Incorporated into the high speed end of the gear reducer is Churchill's unique StepDown™ design, which minimizes shaft deflection and improves proper gear meshing. Positive lubrication of the heat treated, nodular gears and steel alloy pinions is ensured by a wiper-type system. A built-in sight gauge allows immediate visual inspection of the oil level in the gear reducer housing. All tapered roller bearing cups are mounted in bearing carriers, a unique configuration which minimizes field replacement time and also prevents damage to the housing should a bearing fail.



GEAR REDUCER AND LUBRICATION DATA

450 Gears Road, Suite 550 Houston, Texas 77067 Phone: 281/875-6500 Fax: 281/875-4236 www.lufkin.com

Lufkin Gear Reducer Data

_ Gear	Peak Torque	_	Crankshaft Diameter	Sheave	Sheave O	Gear Reducer	
Reducer Size	Rating (in. lbs.)	Gear Ratio	Conventional / Mark II (inches)	Bore Dia. (inches)	Belt Section / Pitch Dia.** (inches)	Belt Section / Pitch Dia.** (inches)	Oil Capacity (gallons)
2560D	2,560,000	34.53:1	11.75	6.50	12D / 55, 68	_	235
1824D	1,824,000	28.33:1	9 / 10.5	4.94	10D / 55, 68	-	165
1280D	1,280,000	28.05:1	8.5 / 10.5	4.94	8D / 35, 68	10C / 36 , 68	120
912D	912,000	28.72:1	7 / 9*	4.19	6D / 33, 40, 48, 55.2	8C / 50 , 55.2	107
640D	640,000	28.60:1	7/9	3.44	5D / 22, 27, 33, 48, 55.4	6C / 24 , 36 , 44 , 50 , 55.6	70
456D	456,000	29.04:1	7/9	3.44	4D / 22, 27, 33, 48	6C / 24 , 36 , 44 , 50	55
320D	320,000	30.12:1	6.44 / 8.5	2.94	-	5C / 24 , 30 , 36 , 44 , 47	50
228D	228,000	28.45:1	6/7	2.44	-	4C / 24 , 30 , 36 , 41	34
160D	160,000	28.67:1	5.44 / 7	2.19	-	3C / 20 , 24 , 30 , 36 , 38	22
114D	114,000	29.40:1	4.44 / 6.44	1.94	-	2C / 20 , 24 , 30 , 33.6	17
80D	80,000	29.40:1	4.44	1.94	-	2C / 20 , 24 , 30 , 33.6	17
57D	57,000	29.32:1	4	1.94	3B / 20 , 25 , 27.6	2C / 20 , 24 , 27	13

^{* 10.5} for 912DS Mark II

Lufkin Double Reduction Gear Reducers

All Lufkin gear reducers have been designed to exceed API and AGMA specifications. Lufkin is authorized to display the API monogram and is licensed under specification 11E. Lufkin precision-cut, herringbone gears are encased in a strong, heavy-walled, cast-iron gear reducer housing. Operating in an oil bath ensures positive lubrication of the heat-treated, nodular gears and steel alloy pinions. An oil wiper system continuously supplies oil to the bearings. An oil gauge dip stick allows easy inspection of the oil level in the gear reducer housing. Special features of these rugged oilfield reducers include:

- Horizontally split gear housing designed for easy field maintenance
- Precision-cut Lufkin herringbone gears
- All shafts made from alloy steel, heat treated and precision turned to tight tolerances
- Four oversized bronze bushings on crankshafts that seldom require replacement
- Positive lubrication system (no oil pumps required)
- Intermediate and high speed roller bearings.



^{**} Bold Face type indicates standard size sheave. All other sizes are available for a nominal fee.

450 Gears Road, Suite 550 Houston, Texas 77067 Phone: 281/875-6500 Fax: 281/875-4236 www.lufkin.com

GEAR REDUCER AND LUBRICATION DATA



Lubrication Instructions

Gear Reducer. For temperatures down to 0°F, use an AGMA No. 5EP (ISO VG 220) premium mild extreme pressure lubricant (preferably a sulphur-phosphorous type) with rust and oxidation inhibitors and an antifoam agent. Pour point of the oil should be 5°F or lower. For temperatures down to -30°F, use an AGMA No. 4 EP (ISO VG 150) premium mild extreme pressure lubricant (preferably sulphur-phosphorous type) with rust and oxidation inhibitors and an anti-foam agent. Pour point of the oil should be -15°F or less. Do not use multi-viscosity oils.

If desired, units can be shipped with the gear reducer filled with oil that complies with the above specifications.

To obtain long life from a pumping unit reducer, it is necessary that the oil be of suitable viscosity and free from foreign material, sludge and water. Check for possible dirt, sludge, water emulsion or other forms of contamination every six months, or when the reducer has been exposed to flooding. If the lubricant has an abnormal appearance or smell, consider replacement.


Structural Bearings. All structural bearings are lubricated at the factory. However, structural bearings do require periodic relubrication.

In warm climates (lowest annual temperature above 0°F), roller bearings (except tapered roller crank pin bearings) should be lubricated every six months. Use a premium NLGI No. 1 lithium soap base grease with an extreme pressure additive and a base oil viscosity equivalent to AGMA No. 7 (414-506 cSt. at 40°C). Do not use soda soap grease.


Bronze bearings and tapered roller crank pin bearings should be lubricated as required to maintain oil level. Use an EP140 extreme pressure oil with an extreme pressure additive and a pour point of +15°F or lower. If available, the use of a heavier oil (viscosity up to 6600 SUS at 100°F) is recommended.

In cold climates (lowest annual temperature down to -30°F), roller bearings (except tapered roller crank pin bearings) should be lubricated every six months. Use a premium NLGI No. 0 lithium soap base grease with an extreme pressure additive and a base oil viscocity equivalent to AGMA No. 5 (198-242 cSt. at 40°C). Do not use soda soap grease.

Bronze bearings and tapered roller crank pin bearings should be lubricated as required to maintain oil level by removing the fill plug and adding oil until the reservoir is full. Use EP80 or EP90 extreme pressure oil with an extreme pressure additive and a pour point of -10°F or lower.



As long as the oil is maintained at the proper level, the slow speed and high speed gears dip in oil and provide continuous lubrication to the gear mesh. Large oil wipers direct a flood of oil into oversized oil troughs which in turn provide each individual bearing with more than adequate lubrication above five SPM



Consistent lubrication is essential even at low speed operation (below 5 SPM). This can be accomplished with the addition of optional high speed gear wipers for reducer sizes 912 and below. High speed gear wipers are standard equipment on reducer sizes 1280 and above.



GEAR REDUCER AND LUBRICATION DATA

450 Gears Road, Suite 550 Houston, Texas 77067 Phone: 281/875-6500 Fax: 281/875-4236 www.lufkin.com

Churchill Gear Reducer Data

Gear Reducer Size	Peak Torque Rating (in. lbs.)	Gear Ratio	Sheave Pitch Dia. (inches)	Sheave Belt Section	Gear Reducer Oil Capacity (gallons)	Gear Design	Crankshaft Bearings	Intermediate & High Speed Bearings
B-114	114,000	30:48;1	20, 24, 30	3-C	9	Double Helical	Tapered Roller	Cylindrical Roller
B-80	80,000	30.06:1	24	4-B, 3-C	13	Helical	Tapered Roller	Tapered Roller
B-57	57,000	31.57:1	24	4-B, 3-C	13	Helical	Tapered Roller	Tapered Roller
B-50	50,000	31.11:1	18.4	3-B	4	Helical	Tapered Roller	Tapered Roller
B-40	40,000	31.11:1	18.4	3-B	4	Helical	Tapered Roller	Tapered Roller
B-25	25,000	31.14:1	18.4	2-B	2	Helical	Tapered Roller	Tapered Roller

Churchill Helical Gear Reducers

Lufkin's Churchill brand gear reducers are also designed to exceed API and AGMA specifications. The precision-cut helical gears are encased in a heavy-walled cast-iron housing built to the same rugged standards as the larger Lufkin units. All tapered roller bearing cups are mounted in bearing carriers. This unique configuration minimizes field replacement time and prevents damage to the housing should a bearing fail. Special features include:

- Unique StepDown[™] housing design, which minimizes shaft deflection and improves proper gear meshing.
- Positive lubrication by integral wiper system
- Built-in oil level sight gauge
- Precision-cut Lufkin helical gears
- All shafts made from high grade steel, heat treated and precision turned to tight tolerances

Lubrication Instructions

The proper care and lubrication of your Churchill brand pumping unit will assure many trouble-free years of operation.

Gear Reducer. For temperatures down to 0°F, use an AGMA No. 5EP (ISO VG 220) premium mild extreme pressure lubricant (preferably a sulphur-phosphorous type) with rust and oxidation inhibitors and an antifoam agent. Pour point of the oil should be 5°F or lower. For temperatures down to -30°F use an AGMA No. 4 EP (ISO VG 150) premium mild extreme pressure lubricant (preferrably a sulphur-phosphorous type) with rust and oxidation inhibitors and an antifoam agent. Pour point of the oil should be -15°F or less. Do not use multi-viscosity oils.

If desired, units can be shipped with the gear reducer filled with oil that complies with the above specifications.

To obtain long life from a pumping unit reducer, it is necessary that the oil be of suitable viscosity and free from foreign material, sludge and water. Check for possible dirt, sludge, water emulsion or other forms of contamination every six months, or when the reducer has been exposed to flooding. If the lubricant has an abnormal appearance or smell, consider replacement.

Structural Bearings. All structural bearings are lubricated at the factory prior to shipment. However, structural bearings do require periodic relubrication.

The center, equalizer and crank pin bearings, in warm climates (lowest annual temperature above 0°F), should be lubricated with a premium NLGI No. 1 lithium soap base grease with an extreme pressure additive and a base oil viscocity equivalent to AGMA No. 7 (414-506 cSt. at 40°C). In cold climates (lowest annual temperature down to -30°F), use a premium NLGI No. 0 lithium soap base grease with an extreme pressure additive and a base oil viscosity equivalent to AGMA No. 5 (198-242 cSt. at 40°C). Do not use soda soap grease.

Each bearing assembly has a ground level grease fitting for easy lubrication with a grease gun. The bearing assemblies should be lubricated at six month intervals. In some environments, more frequent lubrication may be required.

450 Gears Road, Suite 550 Houston, Texas 77067 Phone: 281/875-6500 Fax: 281/875-4236 www.lufkin.com

ORDERING INSTRUCTIONS AND WARRANTIES



ORDERING INSTRUCTIONS

To size and/or order a Lufkin pumping unit, contact the nearest Lufkin representative or sales office. When ordering replacement parts, be sure to include the unit model number, unit serial and order number, a complete part description and, if known, the casting number or part number.

LIMITED WARRANTY*

ALL NEW LUFKIN INDUSTRIES, INC. ("LUFKIN") oilfield machinery and equipment ("products") are sold by LUFKIN or its dealer upon the following warranty and agreement given by LUFKIN or its authorized dealer. THE WARRANTIES SET FORTH ARE EXCLUSIVE AND IN LIEU OF ALL OTHER WARRANTIES AND CONDITIONS WHETHER STATUTORY, EXPRESS OR IMPLIED, INCLUDING WARRANTIES OF MERCHANTABILITY, FITNESS FOR A PARTICULAR PURPOSE, AND WARRANTIES ARISING FROM COURSE OF DEALING, USAGE, OR TRADE and are exclusive and in lieu of any other obligation on the part of LUFKIN or its authorized dealer. LUFKIN neither assumes nor authorizes any person to assume for it any other liability in connection with the sale of such products. The obligation of LUFKIN or its authorized dealer under this warranty, is limited to the following:

LUFKIN warrants to the ORIGINAL PURCHASER ("PURCHASER") of the pumping unit, subject to the conditions herein stated, that the pumping unit shall be, upon delivery, free from manufacturing defects. This Warranty shall run for a period of five (5) years from the date of shipment from LUFKIN's plant. In the event the pumping unit fails to operate properly due to a manufacturing defect (or) a manufacturing defect is discovered during the warranty period, LUFKIN shall only be obligated to repair or replace the pumping unit, at LUFKIN's option, free of charge, F.O.B. LUFKIN's plant, or other designated place of repair or replacement. Repair or replacement by LUFKIN shall not extend the warranty period. LUFKIN will have no liability under this Warranty unless LUFKIN receives written notice from PURCHASER of the defect within thirty (30) days after discovery of the defect. LUFKIN may waive the requirement of written notice and accept oral notice of a timely reported defect. LUFKIN shall not be liable under this Warranty and this Warranty will be null and void if the pumping unit, or any part thereof, was damaged, subjected to abuse, altered, misused or if the pumping unit, or any part thereof was improperly stored, installed, maintained, repaired or operated. Repair or replacement of the pumping unit, or any part thereof, shall fulfill all obligations of LUFKIN. The Warranty provided in this paragraph is subject to the following exceptions.

LUFKIN's warranty is limited to one (1) year (subject to the terms and conditions stated above) with respect to parts that are subject to wear under normal operating conditions (including, but not limited to contact type oil or grease seals, hoses, belts, elastomeric parts, wireline, brake lining, brake cables, etc.).

LUFKIN extends no warranties with respect to the design of the pumping unit or the component parts, materials or accessories manufactured, furnished or supplied by individuals or entities other than LUFKIN (including, but not limited to prime movers, compressors, valves, electrical components, etc.). LUFKIN agrees that any warranty which is given to LUFKIN on such components by the manufacturer thereof shall be extended to the PURCHASER but only to the extent permitted by the terms of such warranties.

The remedies provided above are the exclusive remedies of PURCHASER for failure of LUFKIN to meet its warranty obligations, whether claims of PURCHASER are based on contract, in tort (including negligence) or otherwise. Upon expiration of the applicable warranty period, all obligations of LUFKIN for breach of warranty will terminate. The provisions of this Warranty shall be governed in accordance with the laws of the State of Texas.

Subject to and without waiving the foregoing, Purchaser agrees that neither LUFKIN, nor its affiliates, vendors, suppliers, agents, or subcontractors, either individually or jointly, shall be liable to PURCHASER, its affiliates, or any other person or entity whether due to LUFKIN's negligence or otherwise, and will not be responsible to PURCHASER in contract, in tort (including negligence) or otherwise for loss of use of equipment or plant, loss of profits or revenues, claims of any customers of PURCHASER, or any special, indirect, incidental or consequential loss of damage whatsoever. The obligation of LUFKIN arising out of the work performed hereunder, will be limited to remedies under the limited warranty set forth above. IN NO EVENT SHALL THE PURCHASER OR ANY OTHER PERSON OR ENTITY BE ENTITLED TO RECOVER FOR INDIRECT, SPECIAL, EXEMPLARY, INCIDENTAL OR CONSEQUENTIAL DAMAGES, INCLUDING BUT NOT LIMITED TO INCONVENIENCE, RENTAL OF REPLACEMENT EQUIPMENT, LOSS OF PROFITS OR OTHER COMMERCIAL OR ECONOMIC LOSS.

PURCHASER agrees to protect, defend, indemnify and save LUFKIN, its subcontractors and affiliates and their employees performing services under this Agreement harmless from and against all liabilities, loss, expense, claims, demands, and causes of action of every kind and character arising out of or in connection with this Agreement, or the work to be performed hereunder, without limit and without regard to the cause or causes of action thereof OR THE NEGLIGENCE OF ANY PARTY OR PARTIES, INCLUDING LOSSES ATTRIBUTABLE TO LUFKIN'S NEGLIGENCE, arising in connection herewith in favor of PURCHASER or third parties on account of bodily injury, death or damage to property.

PURCHASER agrees that whenever any representative of LUFKIN shall be on the premises of PURCHASER or at any place other than LUFKIN's facility, for the purpose of inspecting, repairing or servicing of the equipment sold herewith, the PURCHASER shall indemnify and hold LUFKIN harmless from all claims, suits or actions arising from or growing out of the inspecting, repairing or servicing of such equipment and from all expenses of defending against such claims, suits or actions.

PURCHASER acknowledges and agrees, on its own behalf and on the behalf of its assigns and successors, that the Texas Deceptive Trade Practices—Consumer Protection Act, Subchapter E of Chapter 17 of the Texas Business and Commerce Code (the "DTPA"), is not applicable to this transaction. As such, PURCHASER's and LUFKIN's rights and remedies with respect to this transaction, and with respect to all acts or practices of the other, past, present or future, in connection with this transaction, shall be governed by legal principles other than the DTPA. Accordingly, PURCHASER acknowledges and agrees as follows:

PURCHASER HEREBY IRREVOCABLY WAIVES, TO THE FULL EXTENT PERMITTED BY LAW, ANY AND ALL RIGHTS AND CLAIMS THAT PURCHASER MAY NOW HAVE, OR TO WHICH IT MAY OTHERWISE IN THE FUTURE HAVE BEEN ENTITLED, UNDER THE TEXAS DECEPTIVE TRADE PRACTICES—CONSUMER PROTECTION ACT, TEX. BUS. AND COM. CODE § 17.41 ET SEQ., ("DTPA"), ARISING OUT OF ANY ACT, CONDUCT, REPRESENTATION OR OMISSION OF LUFKIN, ITS EMPLOYEES OR AGENTS, HERETOFORE OR HEREAFTER TAKEN, DONE OR OMITTED TO BE DONE IN CONNECTION WITH THIS TRANSACTION OR SUBSEQUENT RELATED TRANSACTIONS.

*This Limited Warranty does not apply to the Churchill pumping unit or Lufkin Automation product lines. For information on the Churchill warranty, see page 40. For information on the Lufkin Automation warranty, refer to www.lufkinautomation.com.

SALES AND SERVICE LOCATIONS

OILFIELD GROUP OFFICES

P.O. Box 849 Lufkin, TX 75902-0849 Phone: 281/875-6500 Fax: 281/875-4236 e-mail: oilfield@lufkin.com www.lufkin.com

DOMESTIC SALES & SERVICE

Andrews, TX 79714 P. O. Box 12 2340 North US Hwy 385 Phone: 432/523-3836 Fax: 432/523-3972

Bakersfield, CA 93309* (Sales Office) 1400 Easton Dr., Suite 102 Phone: 661/325-3099 Fax: 661/325-3105

Bakersfield, CA 93308 2500 Parker Lane Phone: 661/327-3563 Fax: 661/327-0690

Breckenridge, TX 76424 P.O. Box 1578 1806 US Hwy 180 E. Phone: 254/559-2252 Fax: 254/559-5598

Casper, WY 82601 610 N. Warehouse Road Phone: 307/234-5346 Fax: 307/472-0723

Denver, CO 80202 1600 Broadway, Suite 2400 Phone: 303/542-1951 Fax: 303/892-9299

Denver City, TX 79323 P.O. Box 1350, N. Hwy 214 Phone: 806/592-3531 Fax: 806/592-3425

Farmington, NM 87401 P.O. Box 183, 4000 Monroe Phone: 505/566-9285 Fax: 505/566-9286

Giddings, TX 78942 P.O. Box 238 1119 CR 234 Phone: 979/542-0970 Fax: 979/542-0979

Glendive, MT 59330 P.O. Box 1345, 184 Hwy 200 S. Phone: 406/377-7880 Fax: 406/377-7980

Houston, TX 77067 450 Gears Road, Suite 550 Phone: 281/875-6500 Fax: 281/875-4236

Kilgore, TX 75662* P. O. Box 3095 7155 Hwy 42 N. Phone: 903/984-3875 Fax: 903/984-2449

Levelland, TX 79336 P. O. Box 1594 2512 West Hwy 114 Phone: 806/894-2889 Fax: 806/894-2364

Lovington, NM 88260 P. O. Box 40, Artesia Hwy Phone: 505/396-2620 Fax: 505/396-5298

Midland, TX 79703 2064 Market Street Phone: 432/697-3384 Fax: 432/697-0192

Odessa, TX 79765 P. O. Box 1632 (79760) 13400 W. Business 20 E. Phone: 432/563-0363 Fax: 432/561-8203

Oklahoma City, OK 73129* P. O. Box 95205 (73143) 2300 South Prospect Phone: 405/677-0567 Fax: 405/677-7045

Snyder, TX 79550 P. O. Box 600 Phone: 325/573-2633 Fax: 325/573-6330

Talco, TX 75487 P. O. Box 245, Hwy 71 E. Phone: 903/379-2101 Fax: 903/379-9842

LUFKIN AUTOMATION

Bakersfield, CA 93308 1400 Easton Dr., Suite 102 Phone: 661/322-6944 Fax: 661/327-0690

Houston, TX 77031 (Headquarters) 11375 W. Sam Houston Pkwy. S., Ste. 800 Phone: 281/495-1100 Fax: 281/495-6333

Midland, TX 79703 2064 Market Street Phone: 432/697-2228 Fax: 432/697-0192

Oklahoma City, OK 73116 7845 N. Robinson Ave, Suite H1 Phone: 405/848-2611 Fax: 405/848-2646

INTERNATIONAL LOCATIONS

Argentina (Sales)* LUFKIN Argentina S.A. Av. Santa Fe 768-3er piso C1059ABO – Capital Federal Buenos Aires, Argentina Phone: +5411-4315-1641 Fax: +5411-4311-8181

Argentina (Plant)* Parque Ind. Macizo 3 Parque IIId. Macizo 3 Casilla de Correo 104 (9000) Comodoro Rivadavia, Argentina Phone: +54-297-448-1750 Fax: +54-297-448-2735

Australia 28 Addison Ave. Bulimba QLD 4171 Australia Phone: +61 424 182 962

Canada (Sales)* Lufkin Industries Canada Ltd. #1050, 808-4th Ave S.W. Calgary, Alberta T2P 3E8 Phone: 403/234-7692 Fax: 403/265-6913

Canada (Plant)* 1107 8A Street Nisku Industrial Park Nisku, Alberta T9E 7R3 Phone: 780/955-7566 Fax: 780/955-3359

Canada (Drayton Valley) Lufkin Oilfield Services Box 6480 5305 – 56th Avenue Drayton Valley, Alberta T7A 1R9 Phone: 780/542-5213 Fax: 780/542-9225

Canada (Medicine Hat)* Lufkin Oilfield Services 2148 Brier Park Place NW Medicine Hat, Alberta T1C 1S6 Phone: 403/581-0412 Fax: 403/581-0413

Egypt* Lufkin Middle East Rd. 281 #5 New Maadi, Cairo, Egypt Phone: 20-2-754-8828 Fax: 20-2-519-3734

Oman Lufkin & Partners Way No: 4886 Block 248, Building 5498 Al-Athaibah, Sultanate of Oman Phone: 96 8 24491090 Fax: 96 8 24499591

Ul. Mikluho-Maklaya, House 38, Apt. 112 Moscow, Russia 117279 Phone: 70-95-429-1228 Fax: 70-95-429-1228

REPRESENTATIVES/DISTRIBUTORS

Africa (North & Central) and France D.I.M.A.P.E. 21. rue de la Belle Feuille 92100 Boulogne, Billancourt, France Phone: 33-14-605-8200 Fax: 33-14-603-4799

Z.I. Iduspal B.P.118 64143 Lons Cedex, Pau, France Phone: 33-55-962-0162 Fax: 33-55-962-0730

Australia

Harbison-Fischer Australia, PTY. Ltd. Suite 30, 15 Barron Parade P.O. Box 1200 Joondalup 6919, Western Australia Phone: +08-9301-4374 Fax: +08-9301-4356

Austria, Hungary and Czech Republic Premaberg Industrieanlagen Gesellschaft

A-2362 Biedermannsdorf Josef Madeersperger Str. 3, Austria Phone: 43-2236-76265-33 Fax: 43-2236-76265-6

Brazil

Polo Comercio e Servicios Ltda. Rua Maestro Eduardo de Guarmieri, 415 Sao Paulo, SP, CEP 04788-060 Brasil Phone: 011-5511-5668-6661 Fax: 011-5511-5667-3993

Brunei Tendrill Co. Unit No. 13, 1st Flr, Baiduri Bank Bhd Jln Sultan Omar Ali P.O. Box 401 Seria KB 1133 Negara Brunei Darussalam Phone: 673-3-227-484 Fax: 673-3-227-485

Colombia Indequipos, S.A.
Carrera 106 No. 15-25
Manzana 14 Bodega 79
Bogota, Colombia, S.A.
Phone: +57-1-439-6920 Fax: +57-1-439-6905

Ecuador

Clipper Energy Supply Juan Leon Mera 1741 & Orellana Juan Leon Mera Bldg., 4th Floor Phone: 5932-254-3000 Fax: 5932-252-3400

Guatemala COAMPSA

15 Calle, 6-38 Zona 10 Of. 3 Guatemala, Guatemala 01010 Phone: 502-337-0971 Fax: 502-337-0041

India

Menon Associates 44, Circular Court, 4th Floor 8, Acharya Jagdish Chandra Bose Road Kolkata 700 017 India Phone/Fax: 91-33-2289-3271 Phone: 91-33-2283-5306

Indonesia

PT Putra Rokan Gemilang Jln. Kali Rejo, Km 04 Kulim Balai Makam, Mandu Duri, Riau, Indonesia 28884 Phone: +0765-703-4450 / 8075 Fax: +0765-59-5913

Kuwait

Safwan Petroleum Technologies Co. P.O. Box 20704 Safat 13068 Kuwait Phone: +965-398-1283 Fax: +965-398-1457

Libya Tibisti Oil Services Addul Street, Tripoli-Libya P.O. Box 82668 Phone: 218 21-361-1389 Fax: 218 21-360-7782

Trinidad

Industrial Agencies Limited 18 Lady Hailes Ave. San Fernando, Trinidad W.I. Phone: 868-657-8561 Fax: 868-652-0884

Turkey

Atikol Umit mah. 464 Sok. No: 28 06530 Umitkoy Ankara, Turkey Phone: +90 312 235 5000 Fax: +90 312 235 8937

U.K. IOES Limited 6 Princeton Court 55 Felsham Road Putney, London, SW15 1AZ, U.K. Phone: 44-02-08-780-1222 Fax: 44-020-8780-1812

Venezuela

Petrotex C.A. Calle 79 No. 3E-56, Sector La Lago Maricabo, Venezuela Phone: +0261-791-0895 / 792-2134 Fax: +0261-792-1917 / 792-9666

*Also includes Lufkin Automation

©2007 Lufkin Industries, Inc. Printed in U.S.A. 706-593GC/9-2007/7M