IMC-400A



Product Catalog

Engine Heaters Oil Heaters Controls Accessories



Note: Kim-Glo heaters are complete with 2-wire w/ground 6 foot HPN cord and plug. For cord replacements or "Y" thermocord energy saver, please reference page 48.



Engine Model	Part Number 120 Volts	Part Number 240 Volts	Watts	Product Image	Application Information	Heat Shield Required	Oil Heater Thread Size
				Allis Cha	mers		
670T & I 685T & I 6138LT, T & I 25000 (844 CID)	AC-101 CATV-151	AC-102 CATV-152	1000 1500	-	Replaces 1" thread-in plug on the oil cooler at rear of the engine on the right side. Note that not all of the engines have this opening.		
			Ca	se/IH – Ag	ricultural		
ALL 4 CYL 390 ALL 6 CYL 590	CUB-751FP CUB-101FP CUB-151FP	CUB-752FP CUB-102FP CUB-152FP	750 1000 1500	Ŷ	Inserts in any of the freeze plugs right side of engine		22mm
ALL 6 CYL 830	CUC-151FP	CUC-152FP	1500	(A)	Inserts in the freeze plug right rear of the block		22mm
	1			Caterpi	llar		
C7 ACERT	FP101-001 FP151-001	FP102-001 FP152-001	1000 1500	L	Replace 44mm frost plug on right hand side of engine just below the turbo charger.	YES	
C9 ACERT	CATV-151	CATV-152	1500		Replace 1" NPT plug in the right rear of the engine block		
C11 ACERT C13 ACERT	TF151-008	TF152-008	1500	10	Replace any of the 1 5/16" plugs in rear of oil cooler on the right hand side of the engine	Check Exhaust Routing	1 5/16"-2 STOR
C15 ACERT	TF151-009	TF152-009	1500	\$	Replace 1 3/16" plug in rear of the oil cooler on the right hand side of the engine		
C-10 C-12	TF121-000	TF122-000	1250		Replaces the 1" threaded plug in the oil cooler bonnet	YES	1″ NPT
C-9 Non ACERT C-15 Non ACERT C-16 Non ACERT	CATV-151	CATV-152	1500		C-9 Only: Mount in rear face of block C-15, C-16: Mount in rear oil cooler bonnet from the back end		1″ NPT
1674	CATB-151	CATB-152	1500	L.	Replaces the 1 1/2" thread-in plug on the right side of the engine		
1693 & D343	CATC-151	CATC-152	1500		Replaces water jacket access plate on the left side of the engine		
1693T & 1693TA	CATC-151-S	CATC-152-S	1500	Y	Replaces water jacket access plate on the left side of the engine		
3013 1.5L 3014 2.0L	FP531-003	FP532-003	530	J.	Replaces 40mm core plug on the front, left side of the engine		
3024 2.22L	FP531-003	FP532-003	530	đ.	Replaces 40mm core plug on the front, left side of the engine		
3034 2.95L	FP531-001	FP532-001	530	s -	Replaces 50mm core plug located at back of head		
3044 3.3L	PF531-001	PF532-001	530	-	Mounts in "football shaped" opening on the right of the engine		

Note: Kim-Glo heaters are complete with 2-wire w/ground 6 foot HPN cord and plug. For cord replacements or "Y" thermocord energy saver, please reference page 48.



Engine Model	Part Number 120 Volts	Part Number 240 Volts	Watts	Product Image	Application Information	Heat Shield Required	Oil Heater Thread Size*
		4	Cate	erpillar —	Continued		
3046 5.0L	PF531-000	PF532-000	530		Replaces 35mm core plug located at rear of engine, left side		
3054 3.99L 3054B 4.23L	PER-751FP PER-101FP	PER-752FP PER-102FP	750 1000	Po	Mounts in the 1 1/4" freeze plug opening on the right side of the engine		
3054C	PER-751FP	PER-752FP	750	l.	Mounts in 1 1/4" freeze plug at right rear of engine with element straight up in 12 O'clock position.		
3056 6.0L	PER-151FP	PER-152FP	1500	f ^e	Mounts in the 1 1/2" freeze plug on the right side of the engine		
3114 3116 3126	FP101-001 FP151-001	FP102-001 FP152-001	1000 1500	t	Replaces the core plug on the right side of the engine just below the turbocharger	YES	11/16″X12
3176 10.3L through 1995	DD8L-101 CAT-12015 TF151-001	DD8L-102 CAT-12023 TF152-001	1000 1250 1500		Replaces the 3/4" plug on the right side of the engine just below the head.		1″ NPT
3176 10.3L 1996 and later	TF121-000	TF122-000	1250	-	Replaces the 1" threaded plug in the oil cooler bonnet	YES	11/16″X12
3196 12.0L	TF121-000	TF122-000	1250		Replaces 1" threaded plug in oil cooler bonnet	YES	11/16″X12
3204 all 1100 series	CATX-751 CATX-101	CATX-752 CATX-102	750 1000	Ł	Replaces the core plug on the right side of the engine just below the turbocharger		22mm
3208 — 2 heaters with a single cord	CATX-2-751-Y	CATX-2-752-Y	1500 total	66	Use on industrial engines when clear access is available. Replaces any core plug - one on each side of the engine		
3208 Recommended Aftermarket Installation	JD3/4-101IN JD1-101IN JD3/4-151IN JD1-151IN	JD3/4-102IN JD1-102IN JD3/4-152IN JD1-152IN	1000 1000 1500 1500		Replaces any of the 3/4" or 1" plugs on the water transfer casting (right front of the engine). 3/4" use JD3/4 — 1" use JD1		
3304 3306	DD8L-101 CAT-12015 TF151-001	DD8L-102 CAT-12023 TF152-001	1000 1250 1500		Replaces the 3/4" plug on the left side of the engine		
3406C/E 14.6L	AC-101 CATV-151	AC-102 CATV-152	1000 1500		Replaces 1" thread-in plug in the rear of the oil cooler bonnet on the right side of the engine		1" NPT
3406 & 3408 except 1998 Adem 2	AC-101 CATV-151	AC-102 CATV-152	1000 1500		Replaces 1" thread-in plug in the rear of the oil cooler bonnet on the right side of the engine		1″ NPT
3406E 1998 Adem 2 engines only	TF151-002	TF152-002	1500	-	Replaces the 1" threaded plug that points downward on the top of the rear of the oil cooler bonnet	YES	1" NPT
3406 E ADEM 3 and ADEM 2000 engines	AC-101 CATV-151	AC-102 CATV-152	1000 1500	-	Replaces 1" thread-in plug in the rear of the oil cooler bonnet on the right side of the engine		1" NPT

Note: Kim-Glo heaters are complete with 2-wire w/ground 6 foot HPN cord and plug. For cord replacements or "Y" thermocord energy saver, please reference page 48.



Engine Model	Part Number 120 Volts	Part Number 240 Volts	Watts	Product Image	Application Information	Heat Shield Required	Oil Heater Thread Size*
			Cate	erpillar —	Continued		
3456 15.8L	AC-101 CATV-151	AC-102 CATV-152	1000 1500		Replaces 1" thread-in plug in the rear of the oil cooler bonnet on the right side of the engine		1″ NPT
		(Chevr	olet/GMC ((Small Truck)		
5.7L V8 (350 CID)	FC601-501	NONE	600		Mounts in the freeze plug in the engine's block		
6.2L V8 Diesel 6.5L V8 Diesel	FC601-PY2	NUNE	000		No replacement cord available		
		<u> </u>		Cumm	ins	<u></u>	<u> </u>
6 Cylinder Engines: 1. Cummins engines a 2. Cummins engines a All refer to engine	are often referred t are often referred t	5 CID, 927 CID, "N14 o by their horsepov o as Big Cam, Big C	ver rating "i. am2, 3, 4, ful	e. 350 Cummins" I flow cooling, etc.			
Group I			r	i			
Flat plate design	CUN-151B	CUN-152B	1500	0	6 bolt flat plate on the right side of the engine. May use either the forward or rear		1" NPT
Tat plate design when the 1/2" NPT opening is used	CUN-151BH	CUN-152BH	1500	12110]	opening depending on clearance.		1″ NPT
Group II					L		
When an external oil	cooler is used	Note: When a	4 bolt flat pl and replace	ate element design is e the casting and eler	encountered, remove the next two bolts on the energy of th	casting, remove the IB90/CNT152B90	e whole casting
When connection is 1 1/2" rubber hose Engines produced Aug. 1975 thru June 1982	CNT-151B-90	CNT-152B-90	1500	1	6 bolt, flat plate design with an elbow that will rotate 360 degrees to connect with any hose or casting		1″ NPT
Uses an "O" ring for the 1¼" water tube connection Engines produced prior to August '75	CNT-151B	CNT-152B	1500	1	6 bolt, flat plate design with an elbow that will rotate 360 degrees to connect with any hose or casting		1″ NPT
Group III							
for industrial engines with hole pattern reversed	CUN-151BREV	CUN-152BREV	1500	• 5	Six bolt flat plate on the right side of the block		1" NPT
Group IV					1		
1998 and later N14 Industrial	PF151-002	PF152-002	1500	7.	Six bolt flat plate on the right side of the block		1″ NPT

Note: Kim-Glo heaters are complete with 2-wire w/ground 6 foot HPN cord and plug. For cord replacements or "Y" thermocord energy saver, please reference page 48.



		u	101 0010		r thermocold energy saver, please relefend	o pugo ioi	0
Engine Model	Part Number 120 Volts	Part Number 240 Volts	Watts	Product Image	Application Information	Heat Shield Required	Oil Heater Thread Size
		Add	itiona	I Cummins	s Engine Models		
Cummins A 4 cyl & 6 cyl	CUA-101F	CUA-102F	1000	÷.	Inserts in any of the freeze plugs on right side of engine. Element points down.		
ISC/QSC 8.3L ISL/QSL 9.0L	DD8L-101	DD8L-102	750		3/4" NPT threaded plug in the right rear side of engine		22mm
L10, M11 ISM	CUL-151	CUL-152	1500	-	Inserts in the forward opening of the heater casting on the right rear of block		1" NPT
QSB 3.9L, 5.9L ISB 5.9	TF751-002	TF752-002	750		3/4" NPT threaded plug in the front of the oil cooler casting		22mm
ISM/QSM 11.0L Flat Plate Design	PF151-003	PF152-003	1500		Right rear. Replaces plate.		1″ NPT
QSX, ISX Signature 600	PF151-004	PF152-004	1500	ſ	Mounts in the "football shaped" plate on the right side of the block		27mm
4BT 3.9L	CUB-751FP CUB-101FP	CUB-752FP CUB-102FP	750 1000	Ê	Inserts in any of the freeze plugs right side of engine	Check Exhaust Routing	22mm
6BT 5.9L	CUB-751FP CUB-101FP CUB-151FP	CUB-752FP CUB-102FP CUB-152FP	750 1000 1500	Ť.	Inserts in any of the freeze plugs right side of engine	Check Exhaust Routing	22mm
6CT 8.3L	CUC-151FP	CUC-152FP	1500	P.	Inserts in the freeze plug right rear of the block		22mm
	1	1		Detroit D	Diesel	I	
SERIES 10 4 cylinder Phaser engines	PER-751FP PER-101FP	PER-752FP PER-102FP	750 1000	P	Mounts in the 1 1/4" freeze plug opening on either side of the engine		
SERIES 10 6 cylinder Phaser engines	PER-151FP	PER-152FP	1500	ê.	Mounts in the 1 1/2" freeze plug on the right side of the engine		
Series 30	DD8L-101	DD8L-102	1000		Mounts in the 3/4" NPT opening in the block		
SERIES 40 all versions	PER-751FP INTA-121 FR151-001	PER-752FP INTA-122 FR152-001	750 1250 1500	l'o	Mounts in the freeze plug opening on the right side of the engine		
SERIES 50 SERIES 60	AC-101 CATV-151	AC-102 CATV-152	1000 1500		Mounts in the 1" NPT opening in either water pick up pipe (up to 1991) or in the 1" NPT opening on the oil cooler housing after 1991	yes on 1991 and later	3/4″ NPT
SERIES 55	PF151-000	PF152-000	1500	- di-	Mounts in the triangle plate on the side of the block		
3-53, 4-53, 3-71, 4-71 with water ooled air compressor	DD-751-S	DD-752-S	750		Mounts in the "football shaped" plate on the block. Check clearance.		

Note: Kim-Glo heaters are complete with 2-wire w/ground 6 foot HPN cord and plug. For cord replacements or "Y" thermocord energy saver, please reference page 48.



Engine Model	Part Number 120 Volts	Part Number 240 Volts	Watts	Product Image	Application Information	Heat Shield Required	0il Heater Thread Size*
	1		Detro	bit Diesel -	- continued		1
3-53, 4-53, 3-71, 4-71 without water cooled air compressor	DD-751	DD-752	750	¢.	Mounts in the "football shaped" plate on the block. Check clearance.		
6-71 with water cooled air compressor	DD-151-S	DD-152-S	1500		Mounts in the "football shaped" plate on the block. Check clearance.		
6-71 without water cooled air compressor	DD-151	DD-152	1500	¢-	Mounts in the "football shaped" plate on the block. Check clearance.		
8.2 L V-8 Diesel	DD8L-101	DD8L-102	1000		Threads into the 3/4" NPT opening on the block		
6V-53 with water cooled air compressor	DD6V-751-S	DD6V-752-S	750		Mounts in the "football shaped" plate on the block. Check clearance.		
6V-53 without water cooled air compressor	DD6V-751	DD6V-752	750		Mounts in the "football shaped" plate on the block. Check clearance.		
6V71 & 8V71 Alternate location	AC-101 CATV-151	AC-102 CATV-152	1000 1500		Threads into 1" NPT plug in the front face of the block		
6V-71 & 8V-71 6V-92 & 8V-92 except GMC General models	DDV-151B	DDV-152B	1500	r	Mounts in the square plate on the block		
6V92 & 8V92 alternate location - threads into oil cooler.	DD8L-101	DD8L-102	1000		Threads into the 3/4" NPT opening in the oil cooler housing.Note - not all engines have this opening		
				Deut	Z		
BF4L913 BF6L913 F3L912 F3L913 F6L913 1011 SERIES oil cooled engines	OLT221515 plus A22M48M (adapter)	n/a	150	/	Use adapter kit to mount the 22MM heater in the 48MM opening		22MM or 48MM
1012 — 4 & 6 cyl 1013 — 4 cyl	PF751-000	PF752-000	750	-	Mounts in the "football shaped" plate opening on the oil cooler casting		
1013 6 cyl	PF121-001	PF122-001	1250		Mounts in the "football shaped" plate opening on the oil cooler casting		
1015 6 & 8 cyl	TL151-004	TL152-004	1500	<u> </u>	Mounts in 30MM plug in water elbow on front of the engine		
2012 — 4 & 6 cyl	PF751-002	PF752-002	750	ŝ	Mounts in the "football shaped" plate opening on the oil cooler casting		
				Forc	l		
6.9L & 7.3L V-8 diesels through 1993	FC101-PY1	None	1000	Gr=	Mounts in a freeze plug on the engine's block. No replacement cord available.		
7.3L V-8 diesels from 1994 on	TF751-002 DD8L-101	TF752-002 DD8L-102	750 1000		Mounts in the 3/4" NPT plug in the engine's block		

Note: Kim-Glo heaters are complete with 2-wire w/ground 6 foot HPN cord and plug. For cord replacements or "Y" thermocord energy saver, please reference page 48.



		atoro			r thermocord energy saver, please reference	e page 40.	
Engine Model	Part Number 120 Volts	Part Number 240 Volts	Watts	Product Image	Application Information	Heat Shield Required	Oil Heater Thread Size*
			For	d Lehman	(english)		
4 AND 6 CYL engines	FP531-002 FP751-000 FP101-002	FP532-002 FP752-000 FP102-002	530 750 1000	L.	Mounts in freeze plug in the block		
				Hinc)	•	
3.8L, 5.8L, 6.0L 6.4L, 6.4L, 6.7L, W04C-T, W06E, H06C-T, H07C-B	DD8L-101	DD8L-102	1000))	Threads into 3/4" NPT opening in the block	YES	
				Isuzu	J		
4BD1 6HE1 6BD1 6SA1 6BG1	TF401-501	NONE	500		No replacement cord available		
	•			John De	ere	•	
With 3/4" plug in the back of the block	JD3/4-101IN JD3/4-151IN	JD3/4-102IN JD3/4-152IN	1000 1500		3/4" NPT opening in the rear face of the block	check Exhaust routing	
With 1" plug in the back of the block	JD1-101IN JD1-151IN	JD1-102IN JD1-152IN	1000 1500		1" NPT opening in the rear face of the block		
With 1 5/8" opening on the side of the water jacket	JDS-101	JDS-102	1000	5	1 5/8" threaded opening on the side of the block in the water distribution channel		
6105 (10.5L) 6125 (12.5L)	AC-101 CATV-151	AC-102 CATV-152	1000 1500		1" NPT opening in the oil cooler casting		
				Komat	su		
L10 (10L) M11(11L)	CUL-151	CUL-152	1500	00	Inserts in the forward opening of the heater casting on the right rear of the block		
SA6D125	MA-151	MA-152	1500	Ê	Threads into the freeze plug opening in the block		
	1	1		Kubo	ta		
M, B, L Series D905 V1205 D1005 V1305 D1105 V1505 D3000B V4000B D3200B V4300B DH905 VH1205 DH1005 VH1305	TF401-501	N/A	400	Ð	1″ NPT No replacement cord available		
				Macl	K		
Mid liner E3 MS200 & MS250	MAM-101	MAM-102	1000	0	Mounts in rear face of block		
Mid liner E5 MS300	MAM-151	MAM-152	1500	0	Mounts in the oil cooler bonnet		

Note: Kim-Glo heaters are complete with 2-wire w/ground 6 foot HPN cord and plug. For cord replacements or "Y" thermocord energy saver, please reference page 48.



Engine Model	Part Number 120 Volts	Part Number 240 Volts	Watts	Product Image	Application Information	Heat Shield Required	0il Heater Thread Size*
I_			ſ	Mack - con	tinued		<u> </u>
E6 engines "smooth bore" from 1981 on	MASB-151	MASB-152	1500	l.	Mounts in the freeze plug opening. Smooth opening design.		
E6 engines threaded freeze plug opening not produced after '81 END 465, 711, EN438, 504, 707, 673, 675, 676 (1957 through 1981)	MA-151	MA-152	1500	Ł	Mounts in any threaded freeze plug opening		
E7 Engines Except E-Tech water pump mount	PF151-001	PF152-001	1500	1	Mounts in the plate in either the front or rear face of the block in the water jacket passage. For 2002 engine – mounts in rear face of block.		
E9, ENDT865, 866 and 1000 series V8 engines Use two heaters	DD8L-101	DD8L-102	2000 total		Threads into the 3/4" NPT opening on each side of the block		
I				MAN			
D2840 D2842 D2848	PF121-003	PF122-003		-	Replace "football shaped" plate in lower water pipe on right side of engine		
D2866 D2876	PF151-006	PF152-006		1	Replace 3 bolt plate on left side of engine. May require adapter if 3 bolt opening is not available on engine. Consult customer service.		
				Mercedes	Benz		
MBE904 MBE906	PF101-001	PF102-001	1000	F0.	Right side rear. Replaces frost plug.	YES	
Į_			ſ	Massey Fei	rguson		
3 cylinder 4 cylinder 6 cylinder	PER-751FP PER-101FP	PER-752FP PER-102FP	750 1000	P	Mounts in any of the 1 1/4" freeze plug openings in the engine		
I			Nav	vistar/Inte	rnational		
V800 (796 CID)	AC-101 CATV-151	AC-102 CATV-152	1000 1500	-	Threads into a 1" NPT opening in the oil cooler bonnet		
INLINE 6 CYLINDER — all series — 312, 360, 414, 436, 466 & 530	PER-751FP INTA-121 FR151-001	PER-752FP INTA-122 FR152-001	750 1250 1500	r ^o	Mounts in the freeze plug on the right side of the engine. Fits all series of these engines.		
6.9L & 7.3L V8 diesels through 1993	FC101-PY1 or FC601-501	None	1000 600	(j)	No replacement cord available. Mounts in a freeze plug above starter		
7.3L & T444 all series	DD8L-101	DD8L-102	1000		3/4" NPT threaded opening in the block		
9.0L — V8 diesel	INT9-101F	INT9-102F	1000	Ł	Mounts in a freeze plug		

Note: Kim-Glo heaters are complete with 2-wire w/ground 6 foot HPN cord and plug. For cord replacements or "Y" thermocord energy saver, please reference page 48.



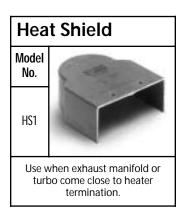
Engine Model	Part Number 120 Volts	Part Number 240 Volts	Watts	Product Image	Application Information	Heat Shield Required	Oil Heater Thread Size*		
	Oliver								
ALL EXCEPT 1265, 1365 & 1900	TF751-002 DD8L-101	TF752-002 DD8L-102	750 1000		Threads into a 3/4" NPT opening in the block				
		Or	han —	See Cumr	nins "A" Series				
			_	Perki	ns		_		
3.152 4.236 6.354 1004 (4 Cyl) A & B	PER-751FP PER-101FP	PER-752FP PER-102FP	750 1000	لو	Mounts in the 1 1/4" freeze plug opening on the right side of the engine				
1006 (6 Cyl) A & B	PER-151FP	PER-152FP	1500	¢.	Mounts in the 1 1/2" freeze plug on the right side of the engine				
1104 (4 Cyl) C	PER-751FP PER-101FP	PER-752FP PER-102FP	750 1000	P	Mounts in 1 1/4" freeze plug openining on right rear of engine with element straight up in 12 O'clock position				
103.15 104.22	FP531-003	FP532-003	530	J.	Mounts in freeze plug				
700 Series 704.30	FP531-001	FP532-001	530	ľ	Mounts in freeze plug in rear of head				
				Volve	0				
D9	PF151-007	PF152-007	1500	0	Mounts in the "football shaped" plate on the front, right side of the engine				
D12C Prior to Serial # 250502	PF151-005	PF152-005	1500	1	Mounts below turbo charger on right center	YES			
D12C After Serial # 250502	PF121-002	PF122-002	1250	*	of engine	YES			
TD60, TD61, TD70, TD71, TD100, TD101, VE10, TD120, TD121	VT6-101	VT6-102	1000	-	Mounts into threaded opening (44mm) in the front of the engine				
	•			Yanm	ar	L			
3T72HLE 4TN82E D4T YYDXL4.41	TF401-501	N/A	400	Ē	1" NPT No replacement cord available				

NOTE: The only replacement parts for the direct immersion heaters is the power cord. Please see the power cord section on page 48 for the proper replacement cord set.

For thermostat control of Kim-Glo Direct Immersion Heaters see page 48. The energy saver Thermocord is available in various temperature ranges.


Supplemental heat for engines using Kim-Glo heaters can be acquired by the installation of oil pan heaters in the lube-oil. Reference pages 20 and 21 of this catalog or consult factory.

Replacement Cords & Thermocords



For use	e with K	(im-Glo	Direct	Immersion heaters
Cord Length	Plug Style	120 Volt	240 Volt	STYLE 1
6'	1	IM6-1IN	IM6-2IN	15 amp 120 Volts
11′	1	IM11-1IN	IM11-2IN	
16′	1	IM16-1IN	IM16-2IN	Fits most competitor's applications.
Cord Length	Plug Style	120 Volt	240 Volt	STYLE 2
6′	2	11PR72T	21PR72T	
11′	2	11PR132T	21PR132T	
16′	2	11PR192T	21PR192T	

Flush mount kits for Kim-Glo Direct Immersion heaters Cord Plug 120 Volt 240 Volt Style Length Section of the sectio 6′ 2 IM6-1IN-FM IM6-2IN-FM 3.3125 11' 2 IM11-1IN-FM IM11-2IN-FM IM16-1IN-FM 2 IM162IN-FM 16'



NOTE: When ordering Kim-Glo Heater and Thermocord, place suffix -WOC (which stands for without cord) after the heater model number to save cost as the standard 6 foot heater cord is replaced by the Thermocord harness.

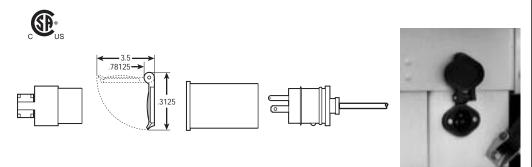
Spokane, WA 99211-0245

Flush Mount Kits for Tank Style Heaters

	For Tank Heaters						
Model Number	Model Number Volts Amps For Heater with Wattage of:						
FM15120	120	15	500 to 1800				
FM15240	240	15	500 to 3000				
FM20120	120	20	2000 to 2250				

All Kits Include ...

Molded recessed male receptacle with 6 ft. cord, no female termination, black hinged spring-loaded cover, and female connector



Other Accessories

Recessed I	Male Rece	ptacle –wi	th 6 ft. cord (no female connectors)
Model Number	Volts	Amps	Г <u> </u>
RMS-15 RM6-16 RM5-2Ø RM6-2Ø	120 240 120 240	15 15 20 20	
	Fema	ale Connector	Only - for extension cords
Model Number	Volts Amps		
FM1G2ØA FM2G2ØA	120 15/20 240 15/20		
		Hinge	d Cover Only
Model Number	Descr	iption	3.25→→ ★78125
*FC-КН FC-КН-С		im Logo Kim Logo	
*Note	: Standard with ki	t	
		Plu	g Housing
M	odel Number		
	A-2223-PH		

Tank Heater Accessories